# VIG MegaTrend Equity Investment Fund





MONTHLY report - 2022 NOVEMBER (made on: 11/30/2022)

### INVESTMENT POLICY OF THE FUND

The fund aims to profit from global megatrends that extend beyond economic cycles. Such trends may include demographic changes (ageing society, developing markets), efficiency gains due to scarce resources (renewable resources, energy efficiency), urbanisation, or even technological innovation. The fund aims to achieve its objectives through equity-type instruments, primarily exchange-traded funds (ETFs), equities and open-ended public investment funds. Megatrends are long-term changes that have a lasting impact on our social and economic environment. The fund aims to share in the profit growth of companies that could be winners in these processes. Megatrends are long-term processes that extend beyond normal economic cycles, are usually global and affect the whole world. Consequently, the fund does not have a geographical specification. As the fund aims to profit from long-term growth and has significant exposure to stock markets, it is recommended for risk-taking investors with a long-term investment horizon. The Fund holds its assets in euro. The Fund invests only in investments where the expense ratio remains below 2.5%, but always aims to keep the average fees charged on the underlying collective investment instruments below 1%. The fund also does not have a geographical specification, and thus no typical currency composition. The target currency of the Fund is therefore the settlement currency of the benchmark index (USD). Due to the strategy of the Fund, it may also invest in assets denominated in foreign currency. The Fund may hedge some or all of its foreign currency risk of positions against the target currency other than the target currency, depending on market developments, by entering into hedge transactions. In addition, the use of equity and index futures is permitted in order to effectively build the Fund's portfolio.

### MARKET SUMMARY

November had some positive macro data for investors in the US. Although the number of new job openings continued to rise, year-on-year inflation continued to fall, from 7.9% to 7.7%. This is very positive because the US Federal Reserve will not stop raising interest rates until the inflation rate starts to fall. The Fed's next meeting was held in early November and, as expected, they decided to raise the Fed Funds rate by 75 basis points, to 4%.

Europe continues to suffer from war-induced austerity. According to the November sentiment report of the German economic research institute IFO, which is typically one of the best indicators of the German growth rate, the index rose from 75.6 to 77, but remains depressed. Despite the weak economic data and high inflation figures, the minutes of the ECB's October rate decision meeting suggest that we can expect a 50 or 75 basis point hike from policymakers in December.

In Hungary, inflation remains very high. According to official data from the KSH, inflation was 22.5% in November. The increase, like the previous month's, is a multi-year record. The MNB did not change its base rate during the month and the forint was stable against the euro. It seems that Hungarian interest rates are now high enough to prevent the forint from weakening further. But of course, the most important factor for the forint in the short to medium term is whether or not Hungary will receive the EU funds.

The fund posted a negative return in November. Emerging market technology, renewable energy and the agricultural sector performed well during the month. In contrast, developed market technology and themes related to the ageing society, such as healthcare and insurance, underperformed. We increased the luxury consumer sector weight during the month. We believe that there will be a recession in the world in the near future and this sector is extremely well positioned for such. The upside benefit of the fund buying trends could be high in the coming period, so we will use the current favorable pricing levels, which are being formed by corrections, to buy. Overall, the fund is at 100% against the benchmark index.

### **GENERAL INFORMATION**

Fund Manager: AEGON Hungary Fund Manager Ltd.

Custodian: Unicredit Bank Hungary Zrt.

Main distributor: AEGON Hungary Fund Manager Ltd.

100% MSCI AC World Daily Total

Benchmark composition: Return Net USD Index

ISIN code: HU0000730320 Start: 10/05/2022

Currency: CZK

Net Asset Value of the whole Fund: 65,763,072 EUR

Net Asset Value of C series: 61,601 CZK


Net Asset Value per unit: 1.059674 CZK

### **DISTRIBUTORS**

SUGGESTED MINIMUM INVESTMENT PERIOD
-------------------------------------

3 mths	6 mths	1 yr	2 yr	3 yr	4 yr	5 yr

Asset	Weight
Collective securities	76.67 %
International equities	9.39 %
Receivables	12.17 %
Current account	9.06 %
Liabilities	-7.28 %
Market value of open derivative positions	0.00 %
Total	100,00 %
Derivative products	8.12 %
Net corrected leverage	108.33 %
Assets with over 10% weight	



# VIG MegaTrend Equity Investment Fund

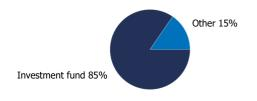


## C series CZK

MONTHLY report - 2022 NOVEMBER (made on: 11/30/2022)

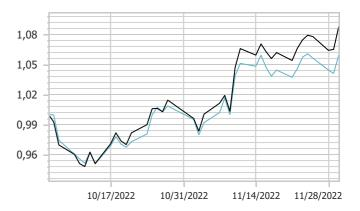
NET YIELD PERFORMANCE OF THE SERIES				
Interval	Yield of note	Benchmark yield		
From start	5.97 %	8.84 %		
1 month	5.07 %	7.29 %		

### Stocks by sectors



### NET PERFORMANCE OF THE SERIES

net asset value per share, 10/05/2022 - 11/30/2022



VIG MegaTrend Equity Investment Fund C series

Benchmark

RISK INDICATORS FOR THE LAST 12 MONTHS	
Annualized standard deviation of the fund's weekly yields	5.24 %
Annualized standard deviation of the benchmark's weekly yields	4.80 %
WAM (Weighted Average Maturity)	0.00 years
WAL (Weighted Average Life)	0.00 years

TOP 10 POSITIONS			
Asset	Туре	Counterparty / issuer	Maturity
SPDR S&P Insurance ETF	investment note	SPDR S&P Insurance ETF	
Invesco Health Care S&P US UCITS ETF	investment note	Invesco Health Care S&P US Sel	
Invesco Solar Energy UCITS ETF	investment note	Invesco Solar Energy UCITS ETF	
Invesco EQQQ Nasdaq-100 UCITS ETF	investment note	Nasdaq ETF Funds PLC	
Xtrackers MSCI World Consumer ETF	investment note	Xtrackers MSCI World Consumer ETF	
Global X US Infrastructure Dev UTICTS ETF	investment note	Global X U.S. Infrastructure Development ET	F
SPDR S&P U.S. Health Care Sele ETF	investment note	SPDR S&P U.S. Health Care Sele ETF	
ETFMG Prime Mobile Payments ET	investment note	ETFMG Prime Mobile Payments ETF	
Global X Lithium & Battery Tec UCITS ETF	investment note	Global X Lithium & Battery Tec ETF	
NASDAQ 100 E-MINI Dec22 Buy	derivatív	Erste Bef. Hun	12/16/202

### Legal declaration

The recent document qualifies as Portfolio Report according to the Kbftv. requirements. It contains the following elements based on the last net asset value of the reporting month: presentation of the assets of the fund regarding asset type of portfolio investment and regarding other categories detailed in its investment policy; list of assets (issuers) representing more than 10% of the portfolio; net asset value of the fund, including the cumulated and the calculated value per unit share. Investors are kindly advised, that past performance of the fund does not guarantee future performance. The returns presented are to be considered without applicable taxes, distribution fees and commissions, fees related to account keeping and other costs in relation with holding an investment fund unit. Information presented in the Portfolio Report are for information purposes only, not intended to serve as investment advice, or any other offer. Investors are kindly advised to carefully read the Key investors Document and Prospectus of the fund, in order to understand the risks of investing into the fund, and to be able to make an informed investor decision. The referred documents are available at the distribution locations and on the official website of Aegon Alapkezelő Zrt. | 1085 Budapest, Kálvin tér 12-13. | +36 1 477 4814 | alapkezelo@aegon.hu | www.aegonalapkezelo.hu