VIG Central European Equity Investment Fund



C series

MONTHLY report - 2022 OCTOBER (made on: 10/31/2022)

INVESTMENT POLICY OF THE FUND

The Fund purchases stocks issued by companies in Central and Eastern European region (primarily Hungary, the Czech Republic, Poland, Austria, Romania, secondarily Slovenia, Croatia, Russia, Turkey), but it may also invest in the stocks of other developing and developed foreign companies as well as other collective investment securities. The Fund may hedge some or all of its foreign currency risk using forward currency positions against the target currency composition of the Fund, i.e., the current settlement currency of the benchmark (CEE region currencies), depending on the market processes. In addition, the use of equity and index futures is permitted in order to effectively build the Fund's portfolio. To ensure liquidity, the Fund wishes to add government securities issued by the Government Debt Management Agency on behalf of the Hungarian State to its portfolio. There is no possibility for making individual investor decisions in respect of the Fund.

MARKET SUMMARY

In October, investors were still trying to figure out when the US Federal Reserve would stop raising interest rates. Regional Fed governors are divided on the subject, with some expecting around 4-4.5 percent, but others are not ruling out 5-5.5 percent. Macro data shows a mixed picture. Some segments of the economy are already showing strong signs of slowing, such as housing and used car prices, but the unemployment rate still shows signs of a robust economy. Europe remains trapped by energy prices. Although the benchmark Amsterdam gas price has fallen significantly since its August peak, it is still a lot higher than last year's averages. The question is whether Europe will have enough gas to meet both residential and industrial demand. If there is, Europe can get through the winter, but if there is not enough gas, it could push the European economy into a bigger-than-expected recession.

Inflation remains very high in Hungary. In October, year-on-year inflation rose by 21.1%. The further increase in inflation was mainly driven by a further rise in food prices. Seeing these inflation figures, and the continued weakening of the forint against the euro, the MNB changed its interest rate policy. The base rate remained at 13%, but the overnight deposit was set at 18% and the top of the interest rate band was raised to 25%. The forint weakened to a new high against the euro in the middle of the month, but showed signs of strengthening at the end of the month.

The fund achieved a positive return in October, but underperformed the benchmark index. The underperformance was mainly due to the fact that our off-benchmark positions underperformed and a few stocks rose unrealistically much in a short period of time, plus at the end of the month some markets were open and others closed, so the currency valuation had a negative impact on the fund. We still believe that regional pricing is at extreme low levels, with Polish and Austrian equities in particular being extremely cheap. In addition, quarterly reports are very positive, so there is a chance, especially in the banking and oil sectors, that the worst case scenario is already priced into equities. At the sector level, we have continued to add weight in the oil and banking sectors and have reduced weight in the utilities, pharmaceuticals and gaming sectors. At the country level, Czech exposure is underweight with the rest of the region is overweight. Overall, due to long positions, the fund is overweight against the benchmark index at around 110%.

GENERAL INFORMATION

Benchmark composition:

Fund Manager: AEGON Hungary Fund Manager Ltd.
Custodian: Citibank Europe plc Magyarországi

Fióktelepe

Main distributor: AEGON Hungary Fund Manager Ltd.

45% MSCI Emerging Markets Poland Net Total Return Local Index + 15% MSCI Austria Net Total Return + 15% MSCI Emerging Markets Czech Republic Net Total Return Local

Index + 15% MSCI Emerging Markets Hungary Net Total Return Local Index + 10% MSCI Romania Net

Total Return

ISIN code: HU0000717392 Start: 09/01/2016

Currency: CZK

Net Asset Value of the whole Fund: 13,325,035,805 HUF

Net Asset Value of C series: 56,984 CZK

Net Asset Value per unit: 0.936967 CZK


DISTRIBUTORS

Conseq Investment Management, a.s., ERSTE Group Bank AG Austria, Patria Finance, a.s.

SUGGESTED	MINIMUM II	NVESTMENT	PERIOD

3 mths	6 mths	1 yr	2 yr	3 yr	4 yr	5 yr

ASSET ALLOCATION OF THE FUND	
Asset	Weight
International equities	83.05 %
Hungarian equities	14.39 %
Collective securities	0.00 %
Liabilities	-2.99 %
Receivables	2.82 %
Current account	2.74 %
Market value of open derivative positions	0.00 %
Total	100,00 %
Derivative products	13.20 %
Net corrected leverage	113.12 %
Assets with over 10% weight	
There is no such instrument in the portfolio	



VIG Central European Equity Investment Fund

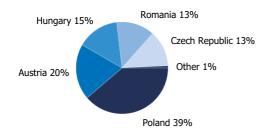


C series

MONTHLY report - 2022 OCTOBER (made on: 10/31/2022)

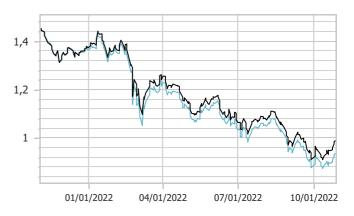
NET YIELD PERFORMANCE OF THE SERIES					
Interval	Yield of note	Benchmark yield			
From start	-1.05 %	-0.14 %			
2021	24.47 %	24.51 %			
2020	-11.79 %	-11.61 %			
2019	6.30 %	7.38 %			
2018	-10.74 %	-10.42 %			
2017	19.60 %	18.61 %			

Stocks by countries



NET PERFORMANCE OF THE SERIES

net asset value per share, 11/01/2021 - 10/31/2022



VIG Central European Equity Investment Fund C series

---- Benchmark

RISK INDICATORS FOR THE LAST 12 MONTHS	
Annualized standard deviation of the fund's weekly yields	26.28 %
Annualized standard deviation of the benchmark's weekly yields	24.38 %
WAM (Weighted Average Maturity)	0.00 years
WAL (Weighted Average Life)	0.00 years

TOP 10 POSITIONS					
Asset	Туре	Counterparty / issuer	Maturity		
Erste Bank	share	ERSTE BANK AG			
WIG20 INDEX FUT Dec22 Buy	derivatív	Erste Bef. Hun	12/16/2022		
CEZ	share	CEZ A.S			
OTP Bank törzsrészvény	share	Országos Takarékpénztár és Keresked Nyrt.	Országos Takarékpénztár és Kereskedelmi Bank Nyrt.		
OMV	share	OMV AV			
Polski Koncern Naftowy	share	PL Koncern Naftowy			
Dino Polska SA	share	DINO POLSKA SA			
OMV PETROM SA	share	OMV PETROM			
Komercni Banka	share	Komercni Banka			
PKO Bank	share	PKO Bank	PKO Bank		

Legal declaration

The recent document qualifies as Portfolio Report according to the Kbftv. requirements. It contains the following elements based on the last net asset value of the reporting month: presentation of the assets of the fund regarding asset type of portfolio investment and regarding other categories detailed in its investment policy; list of assets (issuers) representing more than 10% of the portfolio; net asset value of the fund, including the cumulated and the calculated value per unit share. Investors are kindly advised, that past performance of the fund does not guarantee future performance. The returns presented are to be considered without applicable taxes, distribution fees and commissions, fees related to account keeping and other costs in relation with holding an investment fund unit. Information presented in the Portfolio Report are for information purposes only, not intended to serve as investment advice, or any other offer. Investors are kindly advised to carefully read the Key Investors Document and Prospectus of the fund, in order to understand the risks of investing into the fund, and to be able to make an informed investor decision. The referred documents are available at the distribution locations and on the official website of Aegon Alapkezelő Zrt. | 1085 Budapest, Kálvin tér 12-13. | +36 1 477 4814 | alapkezel@aegon.hu | www.aegonalapkezelo.hu