Aegon IstanBull Equity Fund





MONTHLY report - 2022 MARCH (made on: 03/31/2022)

INVESTMENT POLICY OF THE FUND

The objective of the fund is to get a share of the yields of the Turkish equity market, and to benefit on the Turkish economy growth through equity rates and dividends incomes. In accordance with the risk features of the equity investments, the fund is considered as a high-risk investment. According to the intentions of the Fund Manager, the portfolio of the Fund is predominantly formed by equities publicly issued by foreign companies, so the ratio of equities in the fund may reach the legal maximum at the time. Primary targets of investment are the equities of companies listed on the stock that operate in Turkey or make most of their revenues in those countries. The fund registers its assets in Hungarian Forint, the Fund Manager is entitled to cover part of all the currency risks with forward currency positions, while complying with the effective legal provisions.

MARKET SUMMARY

The protracted conflict between Russia and Ukraine is likely to mean that the consequences of war will haunt the world's economies for a long time to come. If we analyze just the economic effects, we see that many things have happened that were previously unthinkable to happen to a nuclear superpower. The Russian central bank's reserves held in foreign banks has been frozen and seven Russian banks have been cut off from the SWIFT system. It is too early to analyze the long-term effects of these decisions, but it is likely to fundamentally reshape the financial world.

The war could also affect the US Federal Reserve's interest rate policy. The Fed has recently communicated that it will focus on inflation and raise interest rates. Never before has the US Federal Reserve raised interest rates when nuclear power initiated a war. The problem is that the war has exacerbated inflationary trends, so the Fed has to respond in some way. At its March policy meeting, it raised its benchmark rate by 25 basis points, which seems ridiculous in the face of inflation of nearly 7%. Of course, US investment banks are also not willing to miss the predictions, and Goldman Sachs expects not 4 but 5 more US rate hikes next year, in addition to the 6 for this year.

The MNB continued to raise interest rates in March in response to the high inflation figures. In March, the MNB raised the base rate by 100 basis points to 4.40% and the one-week deposit rate from 4.60 to 6.15. The EURHUF exchange rate was highly volatile in March due to the Russian-Ukrainian conflict. It reached a new alltime high of 400 forints against the euro at the beginning of the month, but as the National Bank raised interest rates the forint strengthened and returned to 370 by the end of the month.

The fund had a positive return in March, but underperformed the benchmark index. The fund is at 98.50% against the benchmark index. It is not at 100% because two local stocks cannot be bought due to legal problems. We went slightly overweight in the auto sector in March, as we see opportunity here in pricing and growth. We are taking a wait-and-see stance on the other sectors, we want to see more clearly how the Russia-Ukraine war is developing and what the consequences of that will be for the Turkish economy.

GENERAL INFORMATION

Fund Manager: AEGON Hungary Fund Manager Ltd. Citibank Europe plc Magyarországi

Custodian: Fióktelepe

Main distributor: AEGON Hungary Fund Manager Ltd.

100% MSCI Turkey 10/40 Net Total Benchmark composition:

Return USD Index

HU0000710165 ISIN code: 06/18/2012 Start:

Currency

Net Asset Value of the whole Fund: 2.375.461.216 HUF

Net Asset Value of PLN series: 6,032,006 PLN Net Asset Value per unit: 0.540153 PLN


DISTRIBUTORS

Aegon Towarzystwo Ubezpieczen na Zycie Spolka

SHIGGESTED	A A I B A I I B A I	INIV/CCTMC	NIT DEDIOD
711111F71F1		INVESTIME	NI PERILII

500	SOUGESTED MINIMON INVESTMENT TENIOD						
3 m	ths	6 mths	1 yr	2 yr	3 yr	4 yr	5 yr

ASSET ALLOCATION OF THE FUND	
Asset	Weight
International equities	92.08 %
Receivables	19.93 %
Liabilities	-19.86 %
Current account	7.86 %
Total	100,00 %
Derivative products	6.03 %
Net corrected leverage	106.81 %
Assets with over 10% weight	
There is no such instrument in the portfolio	



Aegon IstanBull Equity Fund

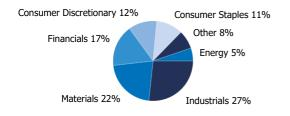




MONTHLY report - 2022 MARCH (made on: 03/31/2022)

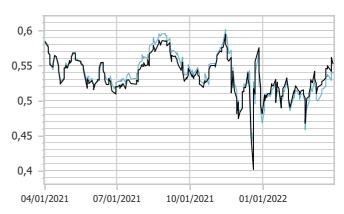
NET YIELD PERFORMANCE OF THE SERIES			
Interval	Yield of note	Benchmark yield	
From start	-6.10 %	-4.53 %	
2021	-28.91 %	-22.16 %	
2020	-9.14 %	2.15 %	
2019	16.77 %	12.54 %	
2018	-37.22 %	-38.25 %	
2017	12.21 %	12.08 %	
2016	-3.01 %	-0.48 %	
2015	-22.59 %	-25.44 %	
2014	35.04 %	34.30 %	
2013	-30.49 %	-28.32 %	

Stocks by sectors



NET PERFORMANCE OF THE SERIES

net asset value per share, 04/01/2021 - 03/31/2022



Aegon IstanBull Equity Fund PLN series

---- Benchmark

RISK INDICATORS FOR THE LAST 12 MONTHS	
Annualized standard deviation of the fund's weekly yields	47.25 %
Annualized standard deviation of the benchmark's weekly yields	59.61 %
WAM (Weighted Average Maturity)	0.00 years
WAL (Weighted Average Life)	0.00 years

TOP 5 POSITIONS			
Asset	Туре	Counterparty / issuer	Maturity
EREGLI DEMIR VE CELIK FABRIK	share	EREGLI DEMIR VE CELIK FABRIK	
BIST 30 FUTURES Apr22 Buy	derivatív	Raiffeisen Hun	04/29/2022
SISE	share	Sise Ti	
AKBANK T.S.A.	share	AKBANK T.A.	
FORD OTOMOTIV	share	FORD OTOMOTIV SANAYI AS	

Legal declaration

The recent document qualifies as Portfolio Report according to the Kbftv. requirements. It contains the following elements based on the last net asset value of the reporting month: presentation of the assets of the fund regarding asset type of portfolio investment and regarding other categories detailed in its investment policy; list of assets (issuers) representing more than 10% of the portfolio; net asset value of the fund, including the cumulated and the calculated value per unit share. Investors are kindly advised, that past performance of the fund does not guarantee future performance. The returns presented are to be considered without applicable taxes, distribution fees and commissions, fees related to account keeping and other costs in relation with holding an investment fund unit. Information presented in the Portfolio Report are for information purposes only, not intended to serve as investment advice, or any other offer. Investors are kindly advised to carefully read the Key Investors Document and Prospectus of the fund, in order to understand the risks of investing into the fund, and to be able to make an informed investor decision. The referred documents are available at the distribution locations and on the official website of Aegon Alapkezelő Zrt. | 1085 Budapest, Kálvin tér 12-13. | +36 1 477 4814 | alapkezelo@aegon.hu | www.aegonalapkezelo.hu