Aegon IstanBull Equity Fund





MONTHLY report - 2022 JANUARY (made on: 01/31/2022)

INVESTMENT POLICY OF THE FUND

The objective of the fund is to get a share of the yields of the Turkish equity market, and to benefit on the Turkish economy growth through equity rates and dividends incomes. In accordance with the risk features of the equity investments, the fund is considered as a high-risk investment. According to the intentions of the Fund Manager, the portfolio of the Fund is predominantly formed by equities publicly issued by foreign companies, so the ratio of equities in the fund may reach the legal maximum at the time. Primary targets of investment are the equities of companies listed on the stock that operate in Turkey or make most of their revenues in those countries. The fund registers its assets in Hungarian Forint, the Fund Manager is entitled to cover part of all the currency risks with forward currency positions, while complying with the effective legal provisions.

MARKET SUMMARY

In January, investors almost completely forgot about what has been weighing on their investment decisions over the past two years. It seems that the Omicron variant of the Covid virus, although spreading much faster, has a much weaker impact on humans than previous variants. The strain on the health infrastructure is not as great and the mortality rate is significantly lower. This was good news, because it meant that investors could finally focus on the things that would affect the long-term course of the economy. It was a cold shower for the markets that after the rate decision meeting in January, Fed Chairman Jay Powell stated in the strongest possible terms that now the Fed's leaders could see that their inflation expectations of last year had not been met, that inflation was significantly higher than they had expected and that they would therefore do everything possible to bring inflation down to the Fed's preferred level in 2022. The chairman outlined a plan that caused panic in the markets. According to these plans, the tapering would be drastically accelerated and interest rates would be raised as early as March. This was not well received by the markets and investors suffered the worst January sell-off ever. The ECB is facing similar problems to the US Federal Reserve. Inflation is already significant factor in Europe, but the ECB is reluctant to raise interest rates. What has been a particular problem over the past month is that energy prices have soared. This is affecting the performance of the economy, but the biggest problem is that the inflation figures remain very high.

The Hungarian National Bank continued to raise interest rates in January in response to the high inflation figures. The base rate was increased by 50 basis points to 2.90% while the one-week deposit rate was raised by 30 basis points to 4.30%. The EURHUF exchange rate finally reacted to the continuous rate hikes, falling from 370 to 352.

The fund achieved a positive return in January and outperformed the benchmark index. During the month, we realized profits on almost all the positions. In January we sold sectors that were overweight and bought back sectors that were underweight. At the end of the month the fund was equally weighted against the benchmark index.

GENERAL INFORMATION

Fund Manager: AEGON Hungary Fund Manager Ltd.

Custodian: Citibank Europe plc Magyarországi

Fióktelepe

Main distributor: AEGON Hungary Fund Manager Ltd.

Benchmark composition: 100% MSCI Turkey 10/40 Net Total

Return USD Index

ISIN code: HU0000709522 Start: 01/03/2011

Currency: HUF

Net Asset Value of the whole Fund: 2,422,117,550 HUF

Net Asset Value of institutional 1.391.915 HUF


Net Asset Value per unit: 1.377692 HUF

DISTRIBUTORS

Aegon Magyarország Befektetési Alapkezelő Zrt., Equilor Befektetési Zrt, Raiffeisen Bank Zrt., Unicredit Bank Hungary Zrt.

SUGGESTED MINIMUM INVESTMENT PERIOD						
3 mths	6 mths	1 yr	2 yr	3 yr	4 yr	5 yr

ASSET ALLOCATION OF THE FUND	
Asset	Weight
International equities	92.82 %
Current account	7.05 %
Receivables	0.35 %
Liabilities	-0.23 %
Total	100,00 %
Derivative products	5.53 %
Net corrected leverage	104.88 %
Assets with over 10% weight	
There is no such instrument in the portfolio	



Aegon IstanBull Equity Fund

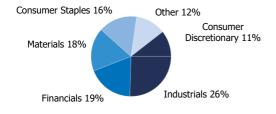


institutional series

MONTHLY report - 2022 JANUARY (made on: 01/31/2022)

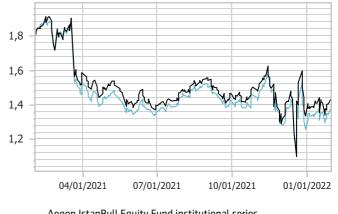
NET YIELD PERFORMANCE OF THE SERIES				
Interval	Yield of note	Benchmark yield		
From start	-5.05 %	-4.86 %		
2021	-27.19 %	-21.17 %		
2020	-6.38 %	4.39 %		
2019	22.09 %	16.70 %		
2018	-36.31 %	-37.86 %		
2017	19.55 %	18.55 %		
2016	-6.27 %	-4.78 %		
2015	-22.42 %	-25.86 %		
2014	41.08 %	38.57 %		
2013	-29.11 %	-28.22 %		
2012	52.45 %	48.47 %		

Stocks by sectors



NET PERFORMANCE OF THE SERIES

net asset value per share, 02/01/2021 - 01/31/2022



Aegon IstanBull Equity Fund institutional series

Benchmark

RISK INDICATORS FOR THE LAST 12 MONTHS	
Annualized standard deviation of the fund's weekly yields	48.87 %
Annualized standard deviation of the benchmark's weekly yields	61.83 %
WAM (Weighted Average Maturity)	0.00 years
WAL (Weighted Average Life)	0.00 years

TOP 5 POSITIONS				
Asset	Туре	Counterparty / issuer	Maturity	
BIRLESIK MAGAZALAR	share	BIM BIRLESIK MAGAZALAR		
BIST 30 FUTURES Feb22 Buy	derivatív	Raiffeisen Hun	02/28/2022	
AKBANK T.S.A.	share	AKBANK T.A.		
Turk Hava Yollari	share	Turkish Airlines		
FORD OTOMOTIV	share	FORD OTOMOTIV SANAYI AS		

Legal declaration

The recent document qualifies as Portfolio Report according to the Kbftv. requirements. It contains the following elements based on the last net asset value of the reporting month: presentation of the assets of the fund regarding asset type of portfolio investment and regarding other categories detailed in its investment policy; list of assets (issuers) representing more than 10% of the portfolio; net asset value of the fund, including the cumulated and the calculated value per unit share. Investors are kindly advised, that past performance of the fund does not guarantee future performance. The returns presented are to be considered without applicable taxes, distribution fees and commissions, fees related to account keeping and other costs in relation with holding an investment fund unit. Information presented in the Portfolio Report are for information purposes only, not intended to serve as investment advice, or any other offer. Investors are kindly advised to carefully read the Key Investors Document and Prospectus of the fund, in order to understand the risks of investing into the fund, and to be able to make an informed investor decision. The referred documents are available at the distribution locations and on the official website of Aegon Alapkezelő Zrt. Aegon Magyarország Befektetési Alapkezelő Zrt. | 1085 Budapest, Kálvin tér 12-13. | +36 1 477 4814 | alapkezelo@aegon.hu | www.aegonalapkezelo.hu