Aegon Russia Equity Fund PLN series



GENERAL INFORMATION

Fund Manager: AEGON Hungary Fund Manager Ltd.
Custodian: Unicredit Bank Hungary Zrt.
Main distributor: AEGON Hungary Fund Manager Ltd.
Benchmark composition: 100% Msci Russia 10-40 Net TR USD

ISIN code: HU0000710157

 Start:
 06/15/2012

 Currency:
 PLN

 Total Net Asset Value of the whole Fund:
 4,425,019,538 HUF

 Net Asset Value of PLN series:
 7,304,993 PLN

INVESTMENT POLICY OF THE FUND

Net Asset Value per unit

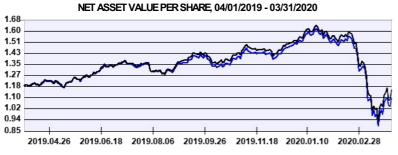
The fund aims to share in the yields of the Russian equity market, and to profit from Russia's economic growth through share price gains and dividend income. Given the risk profiles of the equity investments, the fund is classified as a high-risk investment. The fund's portfolio primarily consists of the publicly issued shares of foreign companies. The main investment targets are the stock exchange-traded shares of companies that maintain an active presence in Russia or the former CIS states, or which generate the bulk of their revenues in these countries. When building the fund's portfolio, beyond the minimum statutory requirements, the principles of safety and maximum diversification (the spreading of risk) are observed. The fund management company, exercising all due care, determines the means of utilising the fund's resources on the basis of its own judgement and decisions, while observing the relevant legal provisions and the limitations stipulated in the Fund Documentation and by taking into account the macroeconomic environment of the investment markets, relying primarily on fundamental analysis. When compiling the portfolio, it is shares that determine the nature of the fund, and thus the proportion of shares that may be held in the fund at any given moment may reach the prevailing statutory maximum. The weights, within the portfolio, of shares traded in the Russian market are determined with a view to ensuring that the fund - in line with our expectations with regard to future risks and yields - achieves its objective, which is to outperform the benchmark advertised by the fund, over the longer term. The fund records its assets in forint; the fund management company may, at its own discretion, choose to hedge all or a part of its currency risks with forward currency positions, in compliance with the applicable statutory requirements. Under the current legislation the proportion of shares in the portfolio may be up to 100%

1.096448 PLN

DISTRIBUTORS


Aegon Towarzystwo Ubezpieczen na Zycie Spolka

NET PERFORMANCE OF THE SERIES



----- Aegon Russia Equity Fund PLN series ----- Benchmark

Past performance is no guarantee of future results. This report should not be considered as an offer or investment advisory. The Fund Prospectus contains the detailed conditions of the investment. The distribution costs of the fund purchase can be found at the distributors.



MARKET SUMMARY:

Since the end of February, the whole world "caught the fever" by the corona virus. Thanks to the virus, new negative records have been broken in stock market. The U.S. stock market has never fallen 20% from a new all-time high of as fast as it did in March. The virus has moved westward from China, destroying economies, leaving a masses of unemployed behind. Fed President Jay Powell said in February that the U.S. economy is okay, but he is keeping an eye on the potential dangers posed by the virus and, if necessary, changing the central bank's fiscal policy. As it became clear how destructive to the economy the virus is in Europe, the Fed went into action. The Fed funds rate was first cut by 50 basis points and then to zero, before March Fed meeting, and when this didn't have any meaningful impact the central bank announced unlimited QE. Politicians did not put their heads in the sand either, as they did in 2008-09, and voted for an unprecedented economic stimulus package in both U.S. and in Europe. The macroeconomic data in both the developed and emerging economies are the worst that has come out in the last 10 years. Economic leaders hope this is an external shock, and when it passes, economies will return to the level they were before the virus appeared. To achieve this, extraordinary economic rescue packages have been passed, that will help both the private sector and the general public. The Hungarian economy was also affected by the virus. Both the BUX index and the forint sold off very sharply. When the EURHUF cross rate rose to 360, the Hungarian National Bank verbally intervened, which helped to go back to 350, but weakened back to a new low by the end of month. The fund had a negative return in March and also underperformed its benchmark. The fall was due to the weakening of the ruble, but in the fund all sectors fell except the gold mine sector. At the sector level, the banking and oil sectors were underperforming. The fund closed its underweight position in oil after the price of oil fell to 2002 levels, and went to a slight overweight position by the end of the month. We believe that this unprecedented sell-off has brought the entire Russian market back to a normal valuation level. The fund as a whole is at a neutral level against the benchmark.

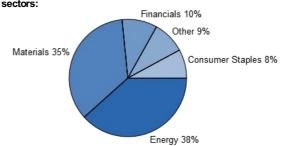
ASSET ALLOCATION OF THE FUND ON 03/31/2020

Asset type	Weight
International equities	93.05 %
T-bills	2.38 %
Receivables	12.70 %
Liabilities	-12.59 %
Current account	4.48 %
total	100,00 %
Derivative products	5.47 %
Net corrected leverage	105.80 %

Assets with over 10%weight

There is no such instrument in the portfolio

Stocks by sectors:



NET YIELD PERFORMANCE OF THE SERIES:

Interval	Yield of note	Benchmark yield
From start	1.19 %	1.12 %
2019	41.98 %	46.46 %
2018	5.59 %	0.67 %
2017	-16.61 %	-18.62 %
2016	57.60 %	55.54 %
2015	12.25 %	10.49 %
2014	-34.44 %	-33.34 %
2013	-2.08 %	-1.33 %

RISK INDICATORS FOR THE LAST 12 MONTHS:

Annualized standard deviation of the fund's weekly yields: 30.14 %
Annualized standard deviation of the benchmark's weekly yields: 28.61 %
WAM (Weighted Average Maturity): 0.01 years
WAL (Weighted Average Life): 0.01 years

TOP 5 POSITIONS

Asset	Туре	Counterparty / issuer	Maturity	
Polyus PJSC RUB	share	POLYUS GOLD (RU)		
Polymetal International PLC	share	Polymetal International PLC (RU)		
X5 Retail Group NV-Regs GDR	share	X5 Retail Group NV-Regs GDR (RU)		
NOVATEK OAO GDR	share	NOVATEK (RU)		
Gazprom PJSC	share	Gazprom (RU)		