Aegon Alfa Total Return Investment Fund institutional series

GENERAL INFORMATION

Fund Manager:	AEGON Hungary Fund Manager Ltd.
Custodian:	Unicredit Bank Hungary Zrt.
Main distributor:	AEGON Hungary Fund Manager Ltd.
Benchmark composition:	100% RMAX Index
ISIN code:	HU0000715974
Start:	03/08/2016
Currency:	HUF
Total Net Asset Value of the whole Fund:	62,254,403,318 HUF
Net Asset Value of institutional series:	9,317,721,063 HUF
Net Asset Value per unit:	1.076054 HUF

INVESTMENT POLICY OF THE FUND:

The aim of the fund is to achieve a substantial yield for investors by taking high risks and making active use of derivative positions. The fund is decidedly high-risk, particularly due to the derivative positions it takes. The fund is willing to buy or sell all available investment instruments - domestic and foreign bonds, equities and other securities, indeces and currencies - provided it sees the opportunity to make substantial gains. In this respect the fund belongs in the category of opportunistic funds that pursue a multi-strategy investment approach. Within the multi-strategy approach pursued by the fund, 'global macro', 'long-short equity', 'convertible bond arbitrage' and 'managed futures'-type transactions dominate. In terms of asset class, the fund's investments can be divided into three main groups: it takes on extra risk in the bond, currency and equity markets, and in these markets it is prepared to take up both long and short positions within the maximum limits permitted by law, which currently allow double leverage for funds of this type. In its investment decision- aking mechanism the fund assesses fundamental, pricing, technical and behaviouralpsychological factors. The fund management company, exercising all due care, based on its own judgement and decisions, nd while observing the relevant legal provisions and the limitations stipulated in the Fund Documentation, determines the means of utilising the fund's resources, and the weights of the various investments within the portfolio, with a view to ensuring that the fund - in line with our expectations with regard to future risks and returns - achieves its objective in the long term. To ensure liquidity the fund aims to hold government securities issued by the State Debt Management Centre (ÁKK) on behalf of the State of Hungary.

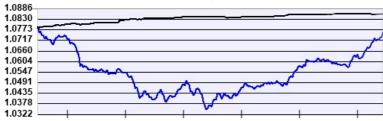
DISTRIBUTORS

Aegon Magyarország Befektetési Alapkezelő Zrt., Raiffeisen Bank Zrt., Unicredit Bank Hungary Zrt.

NET YIELD PERFORMANCE OF THE SERIES:			
Interval	Yield of note	Benchmark yield	
From start	2.24 %	0.54 %	
2018	-2.67 %	0.31 %	
2017	3.91 %	0.20 %	

NET PERFORMANCE OF THE SERIES

NET ASSET VALUE PER SHARE, 07/01/2018 - 06/30/2019

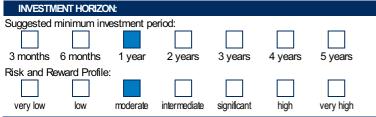


2018. 07. 31. 2018. 09. 27. 2018. 11. 29. 2019. 02. 01. 2019. 04. 02. 2019. 06. 03.

- Aegon Alfa Total Return Investment Fund institutional series

Benchmark

Past performance is no guarantee of future results. This report should not be considered as an offer or investment advisory. The Fund Prospectus contains the detailed conditions of the investment. The distribution costs of the fund purchase can be found at the distributors.



MARKET SUMMARY:

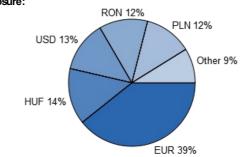
The political uncertainty is still a major factor in today's investment environment. The "Boss", meaning Donald Trump, is not kidding around, he will raise the tariffs by an additional \$300 billion on Chinese imports if the two leaders will not find a common ground on the G-20 meetings - said Wilbur Ross the U.S. Secretary of Commerce. The macroeconomic indicators are still weakening. The Chinese Caixin PMI index fell to 52,7 from 54,4 and its future expectation sub index fell to a 7 year low. Based on this, the Chinese retail consumption is slowing too, while the inflation YoY is reaching 2,7%. The U.S. economy is showing signs of a slowdown too. Although the unemployment rate is still historically very low at 3,6%, but the change in the monthly non-farm payrolls was 75,000 instead of the expected 175,000, and the U.S. PMI came in at 50,5 level which is slightly above recession levels. The German 10 year bond yield made a new all-time low at -31bp, while the Swiss 30 year yield went negative and the 50 year yield is close to 0. The fund performed well in the past month thanks to general market optimism and good stock picking. More than half of the gain was generated by the equity side, and within the equity Graphisoft was the best performer. Other than Graphisoft the Greek exposure that rallied substantially after the EU elections that helped the fund's performance. We are still holding the Greek position because we think there is still more room to go up in that sector. The credit exposure also helped the fund last month. We decreased the Turkish exposure because the stocks hit their target prices. We also bought back our shorts in the DAX and S&P 500 futures because we believe that the actions of the central banks, the result of the G-20 meeting, and the under positioning of major investors, creates some upside potential near future

| ASSET ALLOCATION OF THE FUND (| ON 06/30 | /2019 | |
|--|----------|-----------------------|----------|
| Asset ty | ре | | Weight |
| Government bonds | | | 37.50 % |
| Corporate bonds | | | 30.04 % |
| Hungarian equities | | | 11.12 % |
| International equities | | | 9.29 % |
| Collective securities | | | 6.03 % |
| Mortgage debentures | | | 0.68 % |
| T-bills | | | 0.14 % |
| Current account | | | 6.40 % |
| Liabilities | | | -1.18 % |
| Receivables | | | 0.21 % |
| Market value of open derivative position | ns | | -0.22 % |
| total | | | 100,00 % |
| Derivative products | | | 60.41 % |
| Net corrected leverage | | | 100.06 % |
| TOP 3 POSITIONS | | | |
| Asset Ty | ре | Counterparty / issuer | Maturity |

| | -76 | | | ·····, |
|-------------------------------------|---------------------|---------------------------------|------------|---------|
| Opus Securities átváltható kötvénye | interest-bearin | ig Opusse Securities (LU) | 2099. | 10. 31. |
| Magyar Fejl Bank Zrt2020/10 6,25% | USD interest-bearin | ig Magyar Fejlesztési Bank Zrt. | (HU) 2020. | 10. 21. |
| ROGB 2029/02/12 5% | interest-bearin | ıg Román Állam (RO) | 2029. | 02. 12. |
| | | | | |

Assets with over 10% weight There is no such instrument in the portfolio

Currency exposure:



RISK INDICATORS FOR THE LAST 12 MONTHS

| Annualized standard deviation of the fund's weekly yields: | 2.50 % |
|---|-------------|
| Annualized standard deviation of the benchmark's weekly yields: | 0.18 % |
| WAM (Weighted Average Maturity): | 9.72 years |
| WAL (Weighted Average Life): | 10.01 years |
| | |



