Aegon BondMaxx Total Return Bond Investment Fund **HUF** series



GENERAL INFORMATION

AEGON Hungary Fund Manager Ltd. Fund Manager: Custodian: Citibank Europe plc Magyarországi Fióktelepe

Main distributor: AEGON Hungary Fund Manager Ltd.

100% RMAX Index + 1% Benchmark composition:

ISIN code: HU0000709597 01/12/2011 Start:

Currency: HUF

Total Net Asset Value of the whole Fund: 28,461,803,898 HUF 4,580,497,002 HUF 1.522713 HUF

INVESTMENT POLICY OF THE FUND:

Net Asset Value of HUF series:

Net Asset Value per unit:

The fund's investment objective is to provide investors with a higher return than that attainable in the domestic money market, primarily by investing in the bond market of the Central and Eastern European region. The fund's bond investments are mainly concentrated in the corporate and mortgage bond markets, but government securities issued in foreign currency are also potential investment targets. Forint-denominated Hungarian government securities are only held for liquidity management purposes. The fund may also buy into other investment funds that invest in the above markets. The achievement of a higher return than would be attainable in the Hungarian government securities market is made possible by the better diversification, the additional yield from the premiums of the bonds, and, in a favourable market environment, by the price gains resulting from the narrowing of the premiums. The fund's general risk level and the asset allocation between the three main areas of investment is determined on the basis of a regular market analysis and situational analysis relating to four main aspects (fundamentals, valuation levels, market sentiment, technical factors). The in-depth analysis is also an important factor in the selection of the individual securities by region, sector and interest risk. In the course of selecting the individual securities, a thorough financial analysis is also essential to determine the creditworthiness of the issuer. Risk management and the regular monitoring of the issuers are of key importance to the fund. When compiling the fund's portfolio we aim to achieve a moderate risk profile, primarily purchasing investment-grade securities. The fund only buys lower-rated instruments in limited proportions. The fund may only conclude derivative transactions for the purpose of hedging or ensuring an efficient portfolio structure. The fund may also hold unleveraged collective investments linked to derivative indexes. The fund also has the option of taking on a substantial currency exposure, which will ordinarily be fully hedged, although depending on market circumstances the fund may even have an open currency position. The fund management company, exercising all due care, based on its own judgement and decisions, and while observing the relevant legal provisions and the limitations stipulated in the Fund Documentation, determines the means of utilising the fund's resources, and the weights of the various investments within the portfolio, with a view to ensuring that the fund - in line with our expectations with regard to future risks and returns - achieves its objective in the long term

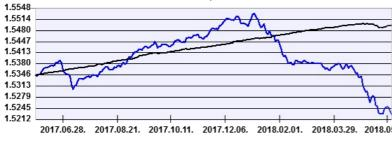
Aegon Magyarország Befektetési Alapkezelő Zrt., Budapest Hitel-és Fejlesztési Bank Zrt., CIB Bank Zrt., CONCORDE Értékpapír Zrt., Equilor Befektetési Zrt, Erste Befektetési Zrt., KBC Securities Magyarországi Fióktelepe, OTP Bank Nyrt., Raiffeisen Bank Zrt., Sopron Bank Zrt., Takarékbank Zrt, Unicredit Bank Hungary Zrt.

NET YIELD PERFORMANCE OF THE SERIES:

Interval	Yield of note	Benchmark yield
From start	5.86 %	4.42 %
2017	1.71 %	1.20 %
2016	2.90 %	2.23 %
2015	2.76 %	2.52 %
2014	5.32 %	4.34 %
2013	8.16 %	6.78 %
2012	21.17 %	9.60 %

NET PERFORMANCE OF THE SERIES

NET ASSET VALUE PER SHARE, 06/01/2017 - 05/31/2018



Aegon BondMaxx Total Return Bond Investment Fund HUF series Benchmark Past performance is no guarantee of future results. This report should not be considered as an offer or investment advisory. The Fund Prospectus contains the detailed conditions of the investment. The distribution costs of the fund purchase can be found at the distributors

Although the month of May featured a mini EM-collapse, ongoing trade disputes between US and China and geopolitical tensions there is little doubt that the month will be best remembered for the Italian political developments in the last week or so. The mini EMselloff was basically triggered as the US dollar managed to strengthen continuously throughout the month and got close to 1,15 against the EUR. The severely hit EM currencies were Argentine peso and the Turkish lira as these countries are heavily reliant on dollar funding and have a significant currency exposure. It also fueled the fire on the lira when the government revealed that it will increase fiscal spending, which spurred anxiety around the budget that already shows signs of imbalance. The central bank had to hike the governing interest rate by 300 basis points in order to stop the weakening of the lira. But to overall negative sentiment also impacted other EM countries as well. We decreased our Turkey and Croatian exposure and bought some Polish local bonds as well and left the currency exposure unhedged.

ASSET ALLOCATION OF THE FUND ON 05/31/2018

Asset type	Weight		
Corporate bonds	39.49 %		
Government bonds	36.07 %		
T-bills	15.47 %		
Mortgage debentures	4.26 %		
other assets	0.68 %		
Collective securities	0.10 %		
Liabilities	-11.76 %		
Receivables	10.44 %		
Current account	7.95 %		
Market value of open derivative positions	-2.69 %		
total	100,00 %		
Derivative products	66.16 %		
Net corrected leverage	100.06 %		

TOP 3 POSITIONS

MOL 2023/04/28 2,625% (MOL Nyrt.)

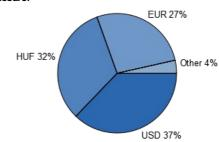
MFB 2021/12/08 2,375% EUR (Magyar Fejlesztési Bank Zrt.)

MFB 2020/10 6,25% USD (Magyar Fejlesztési Bank Zrt.)

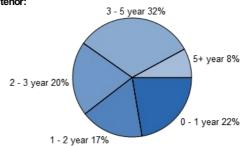
Assets with over 10% weight

There is no such instrument in the portfolio

Currency exposure:



Bonds by tenor:



RISK INDICATORS FOR THE LAST 12 MONTHS:

Annualized standard deviation of the fund's weekly yields: Annualized standard deviation of the benchmark's weekly yields: 0.11 %

INVESTMENT HORIZON: Suggested minimum investment period 3 months 6 months 1 vear 2 years 3 years 4 years 5 years Risk and Reward Profile: very low low moderate intermediate significant very high

