Aegon Russia Equity Fund institutional series



Fund Manager:	AEGON Hungary Fund Manager Ltd.	
Custodian:	Unicredit Bank Hungary Zrt.	
Main distributor:	AEGON Hungary Fund Manager Ltd.	
Benchmark composition:	95% RXUSD Index + 5% US Libor Total Return 1M Index	
ISIN code:	HU0000709514	
Start:	12/10/2010	
Currency:	HUF	
Total Net Asset Value of the whole Fund:	4,696,867,320 HUF	
Net Asset Value of institutional series:	1,453,318,721 HUF	
Net Asset Value per unit:	2.399747 HUF	

Net Asset Value per unit INVESTMENT POLICY OF THE FUND

The fund aims to share in the yields of the Russian equity market, and to profit from Russia's economic growth through share price gains and dividend income. Given the risk profiles of the equity investments, the fund is classified as a high-risk investment. The fund's portfolio primarily consists of the publicly issued shares of foreign companies. The main investment targets are the stock exchange-traded shares of companies that maintain an active presence in Russia or the former CIS states, or which generate the bulk of their revenues in these countries. When building the fund's portfolio, beyond the minimum statutory requirements, the principles of safety and maximum diversification (the spreading of risk) are observed. The fund management company, exercising all due care, determines the means of utilising the fund's resources on the basis of its own judgement and decisions, while observing the relevant legal provisions and the limitations stipulated in the Fund Documentation and by taking into account the macroeconomic environment of the investment markets, relying primarily on fundamental analysis. When compiling the portfolio, it is shares that determine the nature of the fund, and thus the proportion of shares that may be held in the fund at any given moment may reach the prevailing statutory maximum. The weights, within the portfolio, of shares traded in the Russian market are determined with a view to ensuring that the fund - in line with our expectations with regard to future risks and yields - achieves its objective, which is to outperform the benchmark advertised by the fund, over the longer term. The fund records its assets in forint; the fund management company may, at its own discretion, choose to hedge all or a part of its currency risks with forward currency positions, in compliance with the applicable statutory requirements. Under the current legislation the proportion of shares in the portfolio may be up to 100%

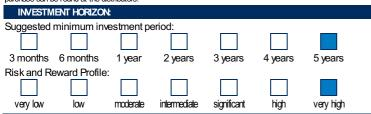
DISTRIBUTORS

Aegon Magyarország Befektetési Alapkezelő Zrt., Raiffeisen Bank Zrt.			
NET YIELD PERFORMAN	ICE OF THE SERIES:		
Interval	Yield of note	Benchmark yield	
From start	0.90 %	-0.44 %	
2017	-11.09 %	-13.92 %	
2016	52.01 %	49.47 %	
2015	12.51 %	9.86 %	
2014	-31.20 %	-31.22 %	
2013	-0.40 %	-1.19 %	
2012	6.45 %	7.91 %	
2011	-10.94 %	-12.34 %	

NET PERFORMANCE OF THE SERIES



Aegon Russia Equity Fund institutional series -- Benchmark Past performance is no guarantee of future results. This report should not be considered as an offer or investment advisory. The Fund Prospectus contains the detailed conditions of the investment. The distribution costs of the fund purchase can be found at the distributors



MARKET SUMMARY:

The markets in March were characterised by high volatility, although the main equity indices managed to rebound in the first part of the month, but they lost momentum and closed slightly below their last month's closing prices. The negative sentiment induced by the Facebook's data-spying scandal spread to the whole technology sector, thus the investors sold the papers with high pricing that was catalysed further by the fact that Trump targeted Amazon, it resulted an all-time drop among the FANG (Facebook, Amazon, Netflix, Google) papers

EGON

In March, the markets were focused mostly on the case of the "trade-war", after Donald Trump had signed the tariff order on steel and aluminium imports. Furthermore, 60 billion Dollar tariff was imposed on Chinese goods, while China answered with retaliatory tariffs worth 3 billion dollars against US.

In the middle of the month, favourable American labour market data were published, it reflected to a strong economic growth, and there was not a big pressure on the wages, which had a positive effect on the equity market, thus the Nasdaq index managed to close at a new all-time high level.

In line with the expectations, the FED raised the base rate by 25 basis points, while the FOMC members still predict 3 interest rate hikes this year. The Euro managed to strengthen slightly against the Dollar in March, thus the EURUSD rate closed at 1.23 level.

Main changes were taken place among the American President's members, in the first part of the month, Gary Cohn, the Top Economic Advisor, announced his resignation (maybe due to the import tariffs), while Rex Tillerson, the Mnister of Foreign Affairs, was fired by Trump.

In Europe, Parliamentary Elections were held in Italy but none of the Parties managed to gain absolute majority, while Five Star Movement won the most votes. Russia also went through presidential elections, just as expected Putyin won with 76% of the votes, thus he remains the President for the oncoming 6 years. Tension escalated in Europe, when Theresa May accused Russia of being behind the poison attack, which caused diplomats expels in the Western-World, thus affected negatively the Russian assets.

Good news came from North-Korea in March, when Kim Jong-Un decided on giving up nuclear weapons, and held a historical non-official meeting in Beijing, furthermore he is believed to meet Trump.


Crude oil price managed to climb in March thanks to the declining of the outputs in Venezuela, meanwhile the API (American Petroleum Institute) predicted also a decrease in supply, and the investors also priced the abandon of the Iranian nuclear deal.

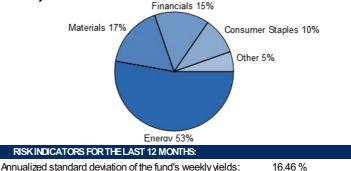
The Russian market fell as a result of the international correction in March, the Rubel weakened against the Dollar, while the oil price could rise, the market sentiment has worsened due the diplomats expels as well. In the fund, the retail sector is overweighted and we increased the weights of Globaltrans that is expected to pay high dividends.

ASSET ALLOCATION OF THE FUND ON 03/31/2018

Asset type	Weight	
International equities	93.59 %	
Current account	6.84 %	
Liabilities	-0.53 %	
Receivables	0.11 %	
total	100,00 %	
Derivative products	0.00 %	
Net corrected leverage	100.00 %	
TOP 5 POSITIONS		
SBERBANK-Sponsored GDR		
LUKOIL GDR NEW		
TATNEFT GDR új		
NOVATEK OAO GDR		
Gazprom GDR		
Assets with over 10% weight		
SBERBANK-Sponsored GDR		

I UKOIL GDR NEW TATNEFT GDR új





Annualized standard deviation of the benchmark's weekly yields: 16.50 %

