

# Aegon BondMaxx Total Return Bond Investment Fund institutional series

#### GENERAL INFORMATION

Fund Manager: AEGON Hungary Fund Manager Ltd. Citibank Europe plc Magyarországi Fióktelepe Custodian Main distributor AEGON Hungary Fund Manager Ltd. 100% RMAX Index + 1% Benchmark composition:

ISIN code: HU0000709605

01/12/2011 Start: HUF Currency:

Total Net Asset Value of the whole Fund: 29,090,106,976 HUF Net Asset Value of institutional series: 19.176.214.034 HUF Net Asset Value per unit: 1.575778 HUF

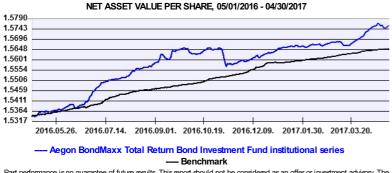
## INVESTMENT POLICY OF THE FUND:

The fund's investment objective is to provide investors with a higher return than that attainable in the domestic money market, primarily by investing in the bond market of the Central and Eastern European region. The fund's bond investments are mainly concentrated in the corporate and mortgage bond markets, but government securities issued in foreign currency are also potential investment targets. Forint-denominated Hungarian government securities are only held for liquidity management purposes. The fund may also buy into other investment funds that invest in the above markets. The achievement of a higher return than would be attainable in the Hungarian government securities market is made possible by the better diversification, the additional yield from the premiums of the bonds, and, in a favourable market environment, by the price gains resulting from the narrowing of the premiums. The fund's general risk level and the asset allocation between the three main areas of investment is determined on the basis of a regular market analysis and situational analysis relating to four main aspects (fundamentals, valuation levels, market sentiment, technical factors). The in-depth analysis is also an important factor in the selection of the individual securities by region, sector and interest risk. In the course of selecting the individual securities, a thorough financial analysis is also essential to determine the creditworthiness of the issuer. Risk management and the regular monitoring of the issuers are of key importance to the fund. When compiling the fund's portfolio we aim to achieve a moderate risk profile, primarily purchasing investment-grade securities. The fund only buys lower-rated instruments in limited proportions. The fund may only conclude derivative transactions for the purpose of hedging or ensuring an efficient portfolio structure. The fund may also hold unleveraged collective investments linked to derivative indexes. The fund also has the option of taking on a substantial currency exposure, which will ordinarily be fully hedged, although depending on market circumstances the fund may even have an open currency position. The fund management company, exercising all due care, based on its own judgement and decisions, and while observing the relevant legal provisions and the limitations stipulated in the Fund Documentation, determines the means of utilising the fund's resources, and the weights of the various investments within the portfolio, with a view to ensuring that the fund - in line with our expectations with regard to future risks and returns - achieves its objective in the long term.

Aegon Magyarország Befektetési Alapkezelő Zrt., Equilor Befektetési Zrt, Raiffeisen Bank Zrt., Unicredit Bank Hungary Zrt.

NET YIELD PERFORMANCE OF THE SERIES:		
Interval	Yield of note	Benchmark yield
From start	7.49 %	5.02 %
2016	3.31 %	2.23 %
2015	3.17 %	2.52 %
2014	5.91 %	4.34 %
2013	8.79 %	6.78 %
2012	21.84 %	9.60 %

# NET PERFORMANCE OF THE SERIES



Past performance is no guarantee of future results. This report should not be considered as an offer or investment advisory. The Fund Prospectus contains the detailed conditions of the investment. The distribution costs of the fund purchase can be found at

## RISK INDICATORS FOR THE LAST 12 MONTHS:

Annualized standard deviation of the fund's weekly yields: 0.86 % Annualized standard deviation of the benchmark's weekly yields: 0.19 %

#### MARKET SUMMARY:

Escalating geopolitical concerns around Syria and North Korea combined with some unwinding of Trump reflation trades and the prospect of the French presidential elections towards the end of the month kept risk assets in check for much of April while measures of volatility hit year to date highs. However a market friendly French election result coupled with a strong start to earnings season on both sides of the pond helped risk assets stage a decent rally in the last week to finish with solid returns. Turkish constitutional referendum was also in focus where people voted on replacing the existing parliamentary system with an executive presidency which has been a long-standing proposal of the governing AKP and the current president, Recep Tayyip Erdogan. Politics were also in the limelight in Croatia as a noconfidence vote was filed against Croat Finance Minister Zdravko Maric and led to the breaking up of the ruling coalition. Inflows persisted for EM bond funds in April, hard currency bond funds absorbed USD 4,4 bln and sentiment also improved for the asset class. Thanks to the supporting factors emerging market hard currency bonds managed to post a decent performance in April. We reinvested the money coming from the maturing Mol papers in longer term papers of the same issuer and also in the polish oil company PKN Orlen.

## ASSET ALLOCATION OF THE FUND ON 04/30/2017

Asset type	Weight
Government bonds	40.72 %
Corporate bonds	32.49 %
Mortgage debentures	6.14 %
T-bills	1.55 %
Collective securities	0.10 %
Current account	20.74 %
Liabilities	-2.00 %
Receivables	0.19 %
Market value of open derivative positions	0.07 %
total	100,00 %
Derivative products	75.65 %
Net corrected leverage	100.00 %

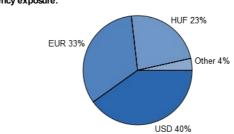
#### **TOP 3 POSITIONS**

MFB 2020/10 6,25% USD (Magyar Fejlesztési Bank Zrt.) MFB 2021/12/08 2,375% EUR (Magyar Fejlesztési Bank Zrt.) 2021B (Államadósság Kezelő Központ Zrt.)

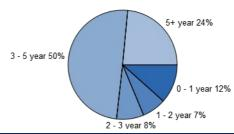
#### Assets with over 10% weight

There is no such instrument in the portfolio

#### Currency exposure:



## Bonds by tenor:



# INVESTMENT HORIZON uggested minimum investment period 2 years 3 years Risk and Reward Profile very low moderate intermediate

