

Aegon Russia Equity Fund **PLN** series

GENERAL INFORMATION

Fund Manager:	AEGON Hungary Fund Manager Ltd.
Custodian:	Unicredit Bank Hungary Zrt.
Main distributor:	AEGON Hungary Fund Manager Ltd.
Benchmark composition:	95% RXUSD Index + 5% US Libor Total Return 1M Index
ISIN code:	HU0000710157
Start:	06/15/2012
Currency:	PLN
Total Net Asset Value of the whole Fund:	6,758,549,372 HUF
Net Asset Value of PLN series:	19,597,493 PLN
Net Asset Value per unit:	1.084182 PLN

INVESTMENT POLICY OF THE FUND:

The fund aims to share in the yields of the Russian equity market, and to profit from Russia's economic growth through share price gains and dividend income. Given the risk profiles of the equity investments, the fund is classified as a high-risk investment. The fund's portfolio primarily consists of the publicly issued shares of foreign companies. The main investment targets are the stock exchange-traded shares of companies that maintain an active presence in Russia or the former CIS states, or which generate the bulk of their revenues in these countries. When building the fund's portfolio, beyond the minimum statutory requirements, the principles of safety and maximum diversification (the spreading of risk) are observed. The fund management company, exercising all due care, determines the means of utilising the fund's resources on the basis of its own judgement and decisions, while observing the relevant legal provisions and the limitations stipulated in the Fund Documentation and by taking into account the macroeconomic environment of the investment markets, relying primarily on fundamental analysis. When compiling the portfolio, it is shares that determine the nature of the fund, and thus the proportion of shares that may be held in the fund at any given moment may reach the prevailing statutory maximum. The weights, within the portfolio, of shares traded in the Russian market are determined with a view to ensuring that the fund - in line with our expectations with regard to future risks and yields - achieves its objective, which is to outperform the benchmark advertised by the fund, over the longer term. The fund records its assets in forint; the fund management company may, at its own discretion, choose to hedge all or a part of its currency risks with forward currency positions, in compliance with the applicable statutory requirements. Under the current legislation the proportion of shares in the portfolio may be up to 100%.

DISTRIBUTORS

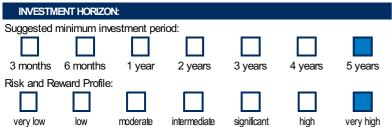
Aegon Towarzystwo Ubezpieczen na Zycie Spolka

NET PERFORMANCE OF THE FUND



Aegon Russia Equity Fund PLN series -- Benchmark

Past performance is no guarantee of future results. This report should not be considered as an offer or investment advisory. The Fund Prospectus contains the detailed conditions of the investment. The distribution costs of the fund purchase can be found at the distributors



MARKET SUMMARY:


Equity markets bounced back after a weaker start, finishing in the black in November. US indices pushed to new all-time highs, Japanese market performed strongly because of the weakening yen and even though European indices were underperformers, they still achieved profit during the month. As a result of increasing yields and expected economic plan of the new US president, a powerful rotation took place among sectors. Banks and basic materials were the winners of the changed situation, while defensive sectors lagged behind. People voted for the new president in the US and surprisingly Donald Trump won the election. Before the vote, investors were afraid of a Trump win, but after the results they saw Trump's success in a different perspective. They started to like Trump's economic plan, in which the president-elect promised structural reforms and tax reduction. For this reason, investors began to buy equities. The expected monetary tightening made US yields to increase. Because of improving yields, favorable macro and Trump's expansionary policy, USD strengthened against most currencies. Precious metals prices plunged during the month thanks to the strong dollar and more risk-taking, while copper's price soared due to improving growth prospects. Oil prices were highly volatile during the month. The price of Brent oil fell to \$45, but eventually closed above the \$50 levels. Uncertainties around the OPEC agreement triggered the price. However, in the end OPEC was able to reach an agreement on the first output cut in eight years.

Russian equity market had a solid month in November. Equity prices were affected by the events of OPEC and the US presidential election. The OPEC agreement at the end of November and Trump's more Russia-friendly rhetoric helped the overperformance of Russia. As a result, the ruble was stable during the month. Corporate earnings season did not cause surprise. The steel sector performed strongly, thanks to the more favorable industry outlook, and the expected sanctions relief on Russia.

ASSET ALLOCATION OF THE FUND ON 11/30/2016

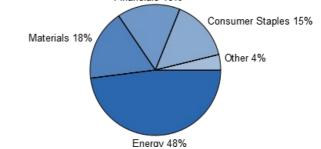
Asset type	Weight	
International equities	93.64 %	
Current account	5.81 %	
Receivables	0.57 %	
Liabilities	-0.38 %	
total	100,00 %	
Derivative products	0.00 %	
Net corrected leverage	100.00 %	
TOP 5 POSITIONS		
SBERBANK-Sponsored GDR		

3ERBANK-Sponsored GDR NORILSK NICKEL PJSC MMC Gazprom GDR NOVATEK OAO GDR LUKOIL GDR NEW



SBERBANK-Sponsored GDR

Stocks by sectors:



Financials 16%

NET YIELD PERFORMANCE OF THE FUND:

Interval	Yield of note	Benchmark yield
From start	1.83 %	1.82 %
2015	12.25 %	10.49 %
2014	-34.44 %	-33.34 %
2013	-2.08 %	-1.33 %

RISK INDICATORS FOR THE LAST 12 MONTHS:

Annualized standard deviation of the fund's weekly yields: 27.53 % Annualized standard deviation of the benchmark's weekly yields: 27.56 %



EGON Befektetési Alapkezelő