# Aegon BondMaxx Total Return Bond Investment Fund institutional series



## GENERAL INFORMATION

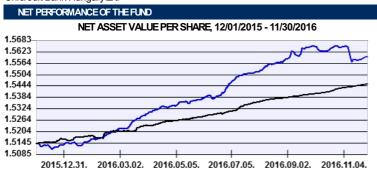
Fund Manager:	AEGON Hungary Fund Manager Ltd.
Custodian:	Citibank Europe plc Magyarországi Fióktelepe
Main distributor:	AEGON Hungary Fund Manager Ltd.
Benchmark composition:	100% RMAX Index + 1%
ISIN code:	HU0000709605
Start:	01/12/2011
Currency.	HUF
Total Net Asset Value of the whole Fund:	30,028,422,289 HUF
Net Asset Value of institutional series:	18,897,795,004 HUF
Net Asset Value per unit:	1.559799 HUF

## INVESTMENT POLICY OF THE FUND:

The fund's investment objective is to provide investors with a higher return than that attainable in the domestic money market, primarily by investing in the bond market of the Central and Eastern European region. The fund's bond investments are mainly concentrated in the corporate and mortgage bond markets, but government securities issued in foreign currency are also potential investment targets. Forint-denominated Hungarian government securities are only held for liquidity management purposes. The fund may also buy into other investment funds that invest in the above markets. The achievement of a higher return than would be attainable in the Hungarian government securities market is made possible by the better diversification, the additional yield from the premiums of the bonds, and, in a favourable market environment, by the price gains resulting from the narrowing of the premiums. The fund's general risk level and the asset allocation between the three main areas of investment is determined on the basis of a regular market analysis and situational analysis relating to four main aspects (fundamentals, valuation levels, market sentiment, technical factors). The in-depth analysis is also an important factor in the selection of the individual securities by region, sector and interest risk. In the course of selecting the individual securities, a thorough financial analysis is also essential to determine the creditworthiness of the issuer. Risk management and the regular monitoring of the issuers are of key importance to the fund. When compiling the fund's portfolio we aim to achieve a moderate risk profile, primarily purchasing investment-grade securities. The fund only buys lower-rated instruments in limited proportions. The fund may only conclude derivative transactions for the purpose of hedging or ensuring an efficient portfolio structure. The fund may also hold unleveraged collective investments linked to derivative indexes. The fund also has the option of taking on a substantial currency exposure, which will ordinarily be fully hedged, although depending on market circumstances the fund may even have an open currency position. The fund management company, exercising all due care, based on its own judgement and decisions, and while observing the relevant legal provisions and the limitations stipulated in the Fund Documentation, determines the means of utilising the fund's resources, and the weights of the various investments within the portfolio, with a view to ensuring that the fund - in line with our expectations with regard to future risks and returns - achieves its objective in the long term.

#### DISTRIBUTORS

Aegon Magyarország Befektetési Alapkezelő Zrt., Equilor Befektetési Zrt, Raiffeisen Bank Zrt., Unicredit Bank Hungary Zrt



#### Aegon BondMaxx Total Return Bond Investment Fund institutional series -- Benchmark

Past performance is no guarantee of future results. This report should not be considered as an offer or investment advisory. The Fund Prospectus contains the detailed conditions of the investment. The distribution costs of the fund purchase can be found at the distributors.

parcialse can be round at the distributors.							
INVESTM	IENT HORIZON	ł					
Suggested minimum investment period:							
3 months	6 months	1 year	2 years	3 years	4 years	5 years	
Risk and Re	eward Profile	:					
very low	low	moderate	intermediate	significant	high	very high	

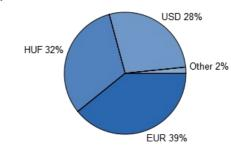
## MARKET SUMMARY:

The US election result sparked a huge divergence across asset classes and also between developed and emerging markets. One of the memorable moves last month was the significant repricing across global yield curves with yields spiking higher on the prospect of fiscal stimulus under President-elect Trump. Indeed global developed yields increased to a large extent and closed the month with a spike ranging from 10 to 50 basispoints. The increasing volatility and yield-rise coupled with the deteriorating prospect for EM countries obviously took its toll on the performance of EM bonds. The sudden turnaround in flows kicked the can down further with an outflow reaching more than USD 6 billion of which hard currency accounted for nearly USD 3,5 billion. The EM USD sovereign spreads widened from their yearly tights of 360 to 390 basispoints by the month end with Latin America underperforming as the most effected region to the potentially new US policies. The fund approached the night of the US election with lower duration and increased cash balance. We decreased the fund's duration further in November and sold Hungarian and Romanian long dated USD papers and switched to short-term EUR denominated Latvian papers.

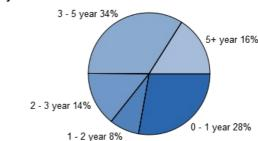
ASSET ALLOCATION OF THE FUND ON 11/30/2016				
Asset type	Weight			
Corporate bonds	34.29 %			
Government bonds	32.43 %			
T-bills	6.77 %			
Mortgage debentures	4.98 %			
Current account	22.49 %			
Receivables	15.17 %			
Liabilities	-15.17 %			
Market value of open derivative positions	-0.55 %			
total	100,00 %			
Derivative products	72.06 %			
Net corrected leverage	100.14 %			
TOP 3 POSITIONS				
MFB 2020/10 6,25% USD (Magyar Fejlesztési Bank Zrt.)				
MOL 2017/04/20 5.875% (MOL Nyrt.)				
MFB 2021/12/08 2,375% EUR (Magyar Fejlesztési Bank Zrt.)				

Assets with over 10% weight There is no such instrument in the portfolio

Currency exposure



Bonds by tenor:



## NET YIELD PERFORMANCE OF THE FUND

NET TIELD FENFORWIANCE OF THE FUND.				
Interval	Yield of note	Benchmark yield		
From start	7.85 %	5.25 %		
2015	3.17 %	2.52 %		
2014	5.91 %	4.34 %		
2013	8.79 %	6.78 %		
2012	21.84 %	9.60 %		

## RISK INDICATORS FOR THE LAST 12 MONTHS:

0.86 % Annualized standard deviation of the fund's weekly yields: Annualized standard deviation of the benchmark's weekly yields: 0.28 %

