# Aegon International Equity Fund institutional series

# GENERAL INFORMATION

Fund Manager:	AEGON Hungary Fund Manager Ltd.	
Custodian:	Citibank Europe plc Magyarországi Fióktelepe	
Main distributor:	AEGON Hungary Fund Manager Ltd.	
Benchmark composition:	47.5% S&P 500 INDEX+ 47.5% STOXX50 Index + 5% RMAX Index	
ISIN code:	HU0000712393	
Start:	08/15/2013	
Currency:	HUF	
Total Net Asset Value of the whole Fund:	13,297,633,643 HUF	
Net Asset Value of institutional series:	8,646,790,134 HUF	
Net Asset Value per unit:	1.339480 HUF	

# INVESTMENT POLICY OF THE FUND:

The fund aims to profit from the return on global equity market investments, through share price gains and dividend income. The bulk of its portfolio is made up of the publicly listed shares of foreign companies. When building the fund's portfolio, beyond the minimum statutory requirements, the principles of safety and maximum diversification (the spreading of risk) are observed. Accordingly, the fund primarily buys publicly issued foreign securities that are listed on foreign stock exchanges, and secondarily, it may also invest in shares issued by Hungarian companies. The fund management company, exercising all due care, based on its own judgement and decisions, and while observing the relevant legal provisions and the limitations stipulated in the Fund Documentation, determines the means of utilising the fund's resources, and the weights of the various investments within the portfolio, with a view to ensuring that the fund - in line with our expectations with regard to future risks and returns - achieves its objective in the long term. However, the fund is managed on the premise that when compiling the portfolio, it is shares that determine the nature of the fund. Accordingly, the proportion of shares that may be kept in the fund at any given moment may reach the prevailing statutory maximum. The fund management company is permitted, at its own discretion, to hedge all or a part of its currency risks with forward currency positions, in compliance with the statutory requirements. When compiling the share portfolio, taking into consideration the macroeconomic environment of the investment markets, the aim is to build up a long-term investment portfolio primarily on the basis of fundamental analyses. In accordance with the current legislation, the proportion of shares in the portfolio may be up to 100%.

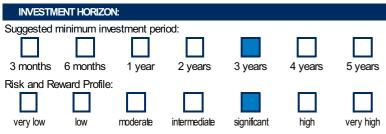
## DISTRIBUTORS

NET YIELD PERFORMANCE OF THE FUND:		
Yield of note	Benchmark yield	
11.04 %	10.75 %	
5.57 %	6.48 %	
20.66 %	20.20 %	
	Yield of note 11.04 % 5.57 %	

#### RISK INDICATORS FOR THE LAST 12 MONTHS:

 Annualized standard deviation of the fund's weekly yields:
 20.53 %

 Annualized standard deviation of the benchmark's weekly yields:
 20.36 %



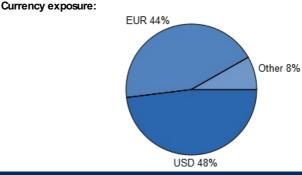
## MARKET SUMMARY:

Just like in May, equities started the month on a weak footing in May, but due to a strong rebound in the last days of the month most major indices managed to close the month in green. There were, however, some exceptions, such as Turkey, Poland or Russia, which did not manage to turn the early trend, but most equity markets had a fair month in May. It is interesting though, that bond markets did not validate the equity market's optimism with US and German long rates staying at depressed levels. Oil reached 50 dollar per barrel, but the momentum stalled there without further advance. May was also a surprisingly strong month for the dollar and the yen. Copper, however, closed the month at the bottom of its recent ranges.

#### ASSET ALLOCATION OF THE FUND ON 05/31/2016

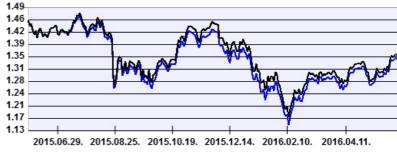
ASSET ALLOCATION OF THE FUND ON 05/31/2016		
Asset type	Weight	
Collective securities	78.75 %	
International equities	15.15 %	
T-bills	0.49 %	
Receivables	2.92 %	
Current account	2.07 %	
Repos	1.72 %	
Liabilities	-0.81 %	
total	100,00 %	
Derivative products	0.00 %	
Net corrected leverage	100.00 %	
TOP 5 POSITIONS		
Vanguard S&P500 ETF		
iShares Stoxx Europe 50 ETF		
I Shares S&P 500 Index Fund		
Amundi Stoxx Europe 50 ETF		
SPDR S&P 500 ETF (USD)		
Assets with over 10% weight		
Vanguard S&P500 ETF		
iShares Stoxx Europe 50 ETF		

I Shares S&P 500 Index Fund



NET PERFORMANCE OF THE FUND

NET ASSET VALUE PER SHARE, 06/01/2015 - 05/31/2016



## - Aegon International Equity Fund institutional series ---- Benchmark

Past performance is no guarantee of future results. This report should not be considered as an offer or investment advisory. The Fund Prospectus contains the detailed conditions of the investment. The distribution costs of the fund purchase can be found at the distributors.

**AEGON** Befektetési Alapkezelő

