### Aegon Central European Credit Fund R series

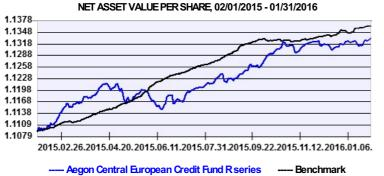
### GENERAL INFORMATION

Fund Manager:	AEGON Hungary Fund Manager Ltd.
Custodian:	Citibank Europe plc Magyarországi Fióktelepe
Main distributor:	AEGON Hungary Fund Manager Ltd.
Benchmark composition:	100% RMAX Index + 1%
ISIN code:	HU0000712260
Start:	07/16/2013
Currency:	HUF
Total Net Asset Value of the whole Fund:	29,455,810,480 HUF
Net Asset Value of R series:	1,121,934,554 HUF
Net Asset Value per unit:	1.133313 HUF
INVESTMENT POLICY OF THE FUND:	

The fund's investment objective is to provide investors with a higher return than that attainable in the domestic money market, primarily by investing in the bond market of the Central and Eastern European region. The fund's bond investments are mainly concentrated in the corporate and mortgage bond markets, but government securities issued in foreign currency are also potential investment targets. Forint-denominated Hungarian government securities are only held for liquidity management purposes. The fund may also buy into other investment funds that invest in the above markets. The achievement of a higher return than would be attainable in the Hungarian government securities market is made possible by the better diversification, the additional yield from the premiums of the bonds, and, in a favourable market environment, by the price gains resulting from the narrowing of the premiums. The fund's general risk level and the asset allocation between the three main areas of investment is determined on the basis of a regular market analysis and situational analysis relating to four main aspects (fundamentals, valuation levels, market sentiment, technical factors). The in-depth analysis is also an important factor in the selection of the individual securities by region, sector and interest risk. In the course of selecting the individual securities, a thorough financial analysis is also essential to determine the creditworthiness of the issuer. Risk management and the regular monitoring of the issuers are of key importance to the fund. When compiling the fund's portfolio we aim to achieve a moderate risk profile, primarily purchasing investment-grade securities. The fund only buys lower-rated instruments in limited proportions. The fund may only conclude derivative transactions for the purpose of hedging or ensuring an efficient portfolio structure. The fund may also hold unleveraged collective investments linked to derivative indexes. The fund also has the option of taking on a substantial currency exposure, which will ordinarily be fully hedged, although depending on market circumstances the fund may even have an open currency position. The fund management company, exercising all due care, based on its own judgement and decisions, and while observing the relevant legal provisions and the limitations stipulated in the Fund Documentation, determines the means of utilising the fund's resources, and the weights of the various investments within the portfolio, with a view to ensuring that the fund - in line with our expectations with regard to future risks and returns - achieves its objective in the long term

DISTRIBUTORS

Raiffeisen Bank Zrt.					
NET YIELD PERFORMANCE OF THE FUND:					
Interval	Yield of note	Benchmark yield			
From start	5.04 %	3.84 %			
2015	2.96 %	2.52 %			
2014	5.74 %	4.34 %			
NET PERFORMANCE C	OF THE FUND				



## Past performance is no guarantee of future results. This report should not be considered as an offer or investment advisory. The Fund Prospectus contains the detailed conditions of the investment. The distribution costs of the fund purchase can be found at the distributors.

# **EGON**

#### MARKET SUMMARY:

China fears, a further slump in Oil, a broader EM slowdown and rising chatter of a US recession were some of the headlines that dominated January's trading. Overall it was a negative month for global risky assets with Equities, HY credit and growth commodities all posting negative total returns in January. In the corporate credit spectrum energy-related names were especially under pressure as speculation on company defaults were further fueled by the ongoing plunge in the price of the oil. More negative news came out close to our region when S&P downgraded Poland from A to BBB+ with a negative outlook referring on the uncertain political environment. Yield spreads have widened by 46 basispoints for the USD denominated EM names, with oil-exporter countries leading the way. We have closed our Croatian exposure, bought some OTP 16s and reduced our Magnolia exposure during the month.

ASSET ALLOCATION OF THE FUND ON 01/31/2016				
Asset type	Weight			
Corporate bonds	48.20 %			
Government bonds	34.30 %			
Mortgage debentures	6.14 %			
T-bills	5.65 %			
Current account	8.04 %			
Liabilities	-5.21 %			
Receivables	2.18 %			
Market value of open derivative positions	0.35 %			
Repos	0.33 %			
total	100,00 %			
Derivative products	76.32 %			
Net corrected leverage	101.26 %			
TOP 3 POSITIONS				

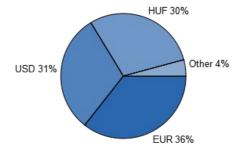
MFB 2020/10 6,25% USD (Magyar Fejlesztési Bank Zrt.) MOL 2017/04/20 5.875% (MOL Nyrt.)

OTP 5,27% 09/19/2016 (Országos Takarékpénztár és Kereskedelmi Bank Nyrt.)

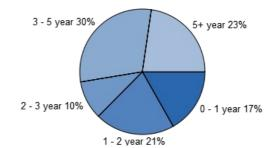
Assets with over 10% weight

There is no such instrument in the portfolio

Currency exposure:



Bonds by tenor:



### RISK INDICATORS FOR THE LAST 12 MONTHS:

Annualized standard deviation of the fund's weekly yields: 0.84 % Annualized standard deviation of the benchmark's weekly yields: 0.27 %

INVESTIV	IENT HURIZU	N:					
Suggested minimum investment period:							
3 months	6 months	1 year	2 years	3 years	4 years	5 years	
Risk and Reward Profile:							
very low	low	moderate	intermediate	significant	high	very high	

