Aegon International Bond Fund

| GENERAL INFORMATION | | | |
|--|---|--|--|
| Fund Manager: | AEGON Hungary Fund Manager Ltd. | | |
| Custodian: | Citibank Europe plc Magyarországi Fióktelepe | | |
| Main distributor: | AEGON Hungary Fund Manager Ltd. | | |
| Benchmark composition: | 80% Merrill Lynch Global Govt USD (price) + 20% ZMAX Index | | |
| ISIN code: | HU0000702477 | | |
| Start: | 04/21/1999 | | |
| Currency: | HUF | | |
| Total Net Asset Value of the whole Fund: | 2,063,556,012 HUF | | |
| Net Asset Value of HUF series: | 2,063,556,012 HUF | | |
| Net Asset Value per unit: | 1.970615 HUF | | |
| INVESTMENT POLICY OF THE FUND: | | | |

The fund aims to create an explicitly defensive investment portfolio for its investors, and typically invests in developed-market government bonds, and related exchange-traded derivative transactions, in the interest of achieving the highest possible return with the assumption of currency risk. The fund primarily aims for a portfolio consisting of the publicly issued bonds of foreign governments and foreign-domiciled companies. When building the fund's portfolio, beyond the minimum statutory requirements, the principles of safety and maximum diversification (the spreading of risk) are observed. Accordingly, when purchasing international securities the fund only selects publicly issued securities that are listed on foreign stock exchanges. The proportion of non-investment-grade securities is maintained at a low level, and if the planned ratio is overstepped due to the downgrading of a given issuer the fund restores it under the conditions stipulated by the relevant legal provisions. The fund management company, exercising all due care, based on its own judgement and decisions, and while observing the relevant legal provisions and the limitations stipulated in the Fund Documentation, determines the means of utilising the fund's resources, and the weights of the various investments within the portfolio, with a view to ensuring that the fund in line with our expectations with regard to future risks and returns - achieves its objective in the long term. In the course of its operation, however, the fund is managed on the premise that when compiling the portfolio, it is bonds that determine the nature of the fund. Accordingly, the proportion of bonds that may be kept in the fund at any given moment may reach the prevailing statutory maximum. When compiling the bond portfolio, taking into account the macroeconomic environment of the investment markets, the aim is to build up a long-term investment portfolio primarily on the basis of fundamental analyses. To ensure liquidity, the fund may purchase Hungarian government securities (primarily discount treasury bills) and MNB bonds; however, in accordance with the current statutory regulations the proportion of foreign bonds in the portfolio may be up to 100%. The fund management company is permitted, at its own discretion, to hedge all or a part of its currency risks with forward currency positions, in compliance with the statutory conditions.

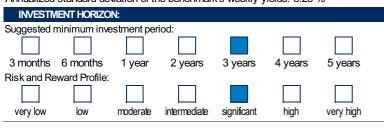
DISTRIBUTORS

Aegon Magyarország Befektetési Alapkezelő Zrt., CIB Bank Zrt., Citibank Europe plc Magyarországi Fióktelepe, Codex Tőzsdeügynökség és Értéktár Zrt., CONCORDE Értékpapír Zrt., Equilor Befektetési Zrt, Erste Befektetési Zrt., Quantis Alpha Befektetési Zrt., Raiffeisen Bank Zrt., SPB Befektetési Zrt., Takarékbank Zrt, Unicredit Bank Hungary Zrt.

| NET YIELD PERFORMANCE OF THE FUND: | | | |
|---|---------------|-----------------|--|
| Interval | Yield of note | Benchmark yield | |
| From start | 4.23 % | 4.84 % | |
| 2014 | 21.94 % | 22.76 % | |
| 2013 | -3.51 % | -4.21 % | |
| 2012 | -2.48 % | -3.23 % | |
| 2011 | 19.06 % | 17.60 % | |
| 2010 | 6.45 % | 10.65 % | |
| 2009 | 3.56 % | -0.17 % | |
| 2008 | 7.24 % | 15.18 % | |
| 2007 | -0.05 % | -5.61 % | |
| 2006 | -2.05 % | -2.35 % | |
| 2005 | 10.52 % | 9.83 % | |
| RISK INDICATORS FOR THE LAST 12 MONTHS: | | | |

RISK INDICATORS FOR THE LAST 12 MONTHS:

Annualized standard deviation of the fund's weekly yields: 8.25 % Annualized standard deviation of the benchmark's weekly yields: 8.25 %



MARKET SUMMARY:

Curiously European, and for that matter, US rates, did not perform that well considering it was a fairly weak time for risky assets. Bunds and OATs lost around 1% in August on a total returns basis. Treasuries were pretty much flat which in some respects is a reflection of the lingering uncertainties of a Fed lift-off in September and some discussion about China selling assets it's spent a decade or so accumulating.

We decreased our short position in the belly of the German sovereign curve.

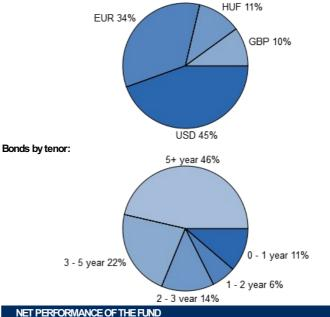
| ASSET ALLOCATION OF THE FUND ON 08/31/2015 | | |
|---|----------|--|
| Asset type | Weight | |
| Government bonds | 74.25 % | |
| Corporate bonds | 11.71 % | |
| T-bills | 10.99 % | |
| Current account | 3.21 % | |
| Market value of open derivative positions | 0.32 % | |
| Liabilities | -0.28 % | |
| Receivables | 0.03 % | |
| total | 100,00 % | |
| Derivative products | 68.93 % | |
| Net corrected leverage | 123.29 % | |
| TOP 5 POSITIONS | | |
| USGB 2031/02 5,375% (Amerikai Egyesült Államok) | | |
| | | |

USGB 2018/02 3,373% (Amerikai Egyesült Államok) USGB 2018/08 2,25% (Amerikai Egyesült Államok) USGB 2022/08 1,625% (Amerikai Egyesült Államok) SPGB 2018/10/31 3,75% (Spanyol Állam) USGB 2042/02 3,125% (Amerikai Egyesült Államok)

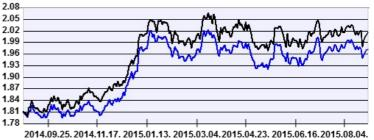
Assets with over 10% weight

There is no such instrument in the portfolio **Currency exposure:**









4.03.23.2014.11.11.2013.01.13.2013.03.04.2013.04.23.2013.00.10.2013.00.

----- Aegon International Bond Fund ----- Benchmark

Past performance is no guarantee of future results. This report should not be considered as an offer or investment advisory. The Fund Prospectus contains the detailed conditions of the investment. The distribution costs of the fund purchase can be found at the distributors.



