

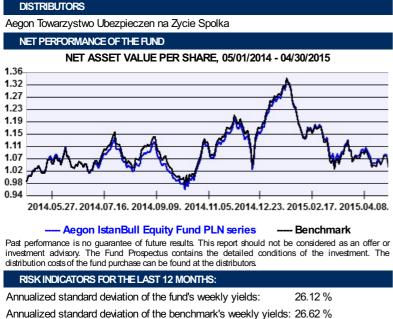
Aegon IstanBull Equity Fund PLN series

GENERAL INFORMATION

Fund Manager:	AEGON Hungary Fund Manager Ltd.
Custodian:	Citibank Europe plc Magyarországi Fióktelepe
Main distributor:	AEGON Hungary Fund Manager Ltd.
Benchmark composition:	95% TR20I Index + 5% ZMAX Index
ISIN code:	HU0000710165
Start:	06/18/2012
Currency:	PLN
Total Net Asset Value of the whole Fund:	5,472,569,210 HUF
Net Asset Value of PLN series:	30,688,719 PLN
Net Asset Value per unit:	1.043561 PLN

INVESTMENT POLICY OF THE FUND:

The fund aims to share in the yields of the Turkish equity market, and to profit from Turkey's economic growth through share price gains and dividend income. Given the risk profiles of the equity investments, the fund is classified as a high-risk investment. The fund manager's intentions are that the fund's portfolio should consist predominantly of the publicly traded shares of foreign-domiciled companies. The primary investment targets are the stock exchange-traded shares of companies that maintain an active presence in Turkey, or that generate a substantial proportion of their revenues in the Turkish market. When building the fund's portfolio, beyond the minimum statutory requirements, the principles of safety and maximum diversification (the spreading of risk) are observed. The fund management company, exercising all due care, determines the means of utilising the fund's resources on the basis of its own judgement and decisions, while observing the relevant legal provisions and the limitations stipulated in the Fund Documentation and by taking into account the macroeconomic environment of the investment markets, relying primarily on fundamental analysis. When compiling the portfolio, it is shares that determine the nature of the fund, and thus the proportion of shares that may be held in the fund at any given moment may reach the prevailing statutory maximum. When determining the weights, within the equity investments, of shares traded in the Turkish market, we aim to ensure that the fund - in line with our expectations with regard to future risks and yields - achieves its objective, which is to outperform the benchmark advertised by the fund, over the longer term. The fund records its assets in forint; the fund management company may, at its own discretion, choose to hedge all or a part of its currency risks with forward currency positions, in compliance with the applicable statutory requirements. Under the current legislation the proportion of shares in the portfolio may be up to 100%



MARKET SUMMARY:

Major developed equity markets started April with hitting new all time highs. However, the second half of the month brought in some profit taking. European equities suffered a substantial correction for the first time in several months as bond yields spiked. The EURUSD retested the multi-year lows set in March, then staged a correction following the steep declines. Oil prices edged higher hitting YTD highs buoyed by a massive downscale in US drilling activity as well as easing storage capacity concerns.

Market volatility could remain high until the elections in the Turkish equity market. However, there are some good entry points in the market. Primarily we think Turkish banks are attractive due to growing lending activity, attractive valuation (P/B 1x) and high ROE (15%).

ASSET ALLOCATION OF THE FUND ON 04/30/2015

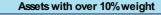
Asset type	Weight			
International equities	92.08 %			
Receivables	18.48 %			
Liabilities	-11.57 %			
Repos	0.61 %			
Current account	0.41 %			
total	100,00 %			
Derivative products	0.00 %			
Net corrected leverage	100.31 %			
TOP 5 POSITIONS				

TURKIYE IS BANKASI-C HALKBANK TURKIYE GARANTI BANKASI BIRLESIK MAGAZALAR TUPRAS

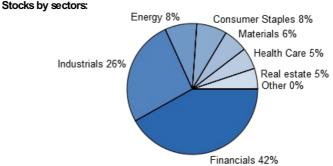
very low

low

moderate



TURKIYE IS BANKASI-C



NET YIELD PERFORMANCE OF THE FUND:							
Interval		Yield of note			Benchmark yield		
From start		1.50 %			1.87 %		
2014		35.04 %			34.30 %		
2013		-30.49 %			-28.32 %		
INVESTM	IENT HORIZON	:					
Suggested I	minimum inve	stment peri	od:				
3 months	6 months	1 year	2 years	3 years	4 years	5 years	
Risk and Re	eward Profile:						

intermediate



high

very high

significant