# **AEGON Central European Credit Fund** R series



#### GENERAL INFORMATION

Fund Manager: AEGON Hungary Fund Manager Ltd. Citibank Europe plc Magyarországi Custodian:

Fióktelepe

Main distributor: AEGON Hungary Fund Manager Ltd.

Benchmark composition: 100% RMAX Index + 1%

HU0000712260 ISIN code: 07/16/2013 Start: HUF Currency:

Total Net Asset Value of the whole 23.078.667.945 HUF

Net Asset Value of R series: 931.087.126 HUF Net Asset Value per unit: 1.088570 HUF

#### INVESTMENT POLICY OF THE FUND:

The fund's investment objective is to provide investors with a higher return than that attainable in the domestic money market, primarily by investing in the bond market of the Central and Eastern European region. The fund's bond investments are mainly concentrated in the corporate and mortgage bond markets, but government securities issued in foreign currency are also potential investment targets. Forint-denominated Hungarian government securities are only held for liquidity management purposes. The fund may also buy into other investment funds that invest in the above markets. The achievement of a higher return than would be attainable in the Hungarian government securities market is made possible by the better diversification, the additional yield from the premiums of the bonds, and, in a favourable market environment, by the price gains resulting from the narrowing of the premiums. The fund's general risk level and the asset allocation between the three main areas of investment is determined on the basis of a regular market analysis and situational analysis relating to four main aspects (fundamentals, valuation levels, market sentiment, technical factors). The in-depth analysis is also an important factor in the selection of the individual securities by region, sector and interest risk. In the course of selecting the individual securities, a thorough financial analysis is also essential to determine the creditworthiness of the issuer. Risk management and the regular monitoring of the issuers are of key importance to the fund. When compiling the fund's portfolio we aim to achieve a moderate risk profile, primarily purchasing investment-grade securities. The fund only buys lower-rated instruments in limited proportions. The fund may only conclude derivative transactions for the purpose of hedging or ensuring an efficient portfolio structure. The fund may also hold unleveraged collective investments linked to derivative indexes. The fund also has the option of taking on a substantial currency exposure, which will ordinarily be fully hedged, although depending on market circumstances the fund may even have an open currency position. The fund management company, exercising all due care, based on its own judgement and decisions, and while observing the relevant legal provisions and the limitations stipulated in the Fund Documentation, determines the means of utilising the fund's resources, and the weights of the various investments within the portfolio, with a view to ensuring that the fund - in line with our expectations with regard to future risks and returns - achieves its objective in the long term

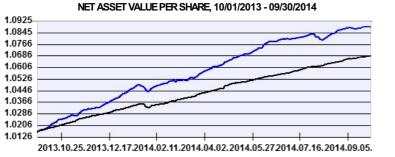
### DISTRIBUTORS

Raiffeisen Bank 7rt

### NET YIELD PERFORMANCE OF THE FUND:

Interval	Yield of note	Benchmark yield
From start	7.28 %	5.37 %

## NET PERFORMANCE OF THE FUND



#### -- AEGON Central European Credit Fund R series ---- Benchmark

Past performance is no guarantee of future results. This report should not be considered as an offer or investment advisory. The Fund Prospectus contains the detailed conditions of the investment. The distribution costs of the fund purchase can be found at the distributors.

### RISK INDICATORS FOR THE LAST 12 MONTHS

Annualized standard deviation of the fund's weekly yields: Annualized standard deviation of the benchmark's weekly yields: 0.48 %

#### MARKET SUMMARY:

September was a challenging period for EM credit as sovereign credit performed a -1.88%. while corporate posted a moderate -0,76% thus outperforming the sovereigns. The weakness in EM growth is beginning to plateau and the asset class is becoming less vulnerable to external shocks. The emergence of some EM re-coupling to stronger global manufacturing will be positive. However, export growth remains muted, while domestic demand is generally weak. Geopolitical risks related to Russia and Ukraine was a key driver for valuations in CEE markets, and potentially will influence the broader risk environment should sanctions on Russia increase significantly, and vice versa. Fed policy and data releases in the US will pose some risks in the upcoming period, as liquidity conditions wane in 3Q-2014. Core bond yields remain well anchored, with expectation of benign inflation and macro moderation. Significant rise in US Treasury yields will be a significant driver of subdued performance and sentiment towards the asset class. The performance of EMdebt markets as a whole is waning with big differentials by country.

### ASSET ALLOCATION OF THE FUND ON 09/30/2014

Asset type	Weight
Corporate bonds	47.95 %
Government bonds	27.07 %
T-bills	16.54 %
Mortgage debentures	7.76 %
Collective securities	0.32 %
Liabilities	-4.82 %
Repos	2.93 %
Receivables	1.88 %
Current account	0.62 %
Market value of open derivative positions	-0.24 %
total	100,00 %
Derivative products	67.82 %
Net corrected leverage	105.95 %

#### **TOP 3 POSITIONS**

MOL 2017/04/20 5,875% (MOL Nyrt.)

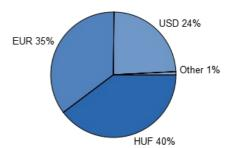
MFB 2016/05 5,875% (Magyar Feilesztési Bank Zrt.)

HR ELEC 2017/11/09 6% (Hrvatska Electroprivreda)

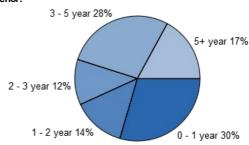
#### Assets with over 10% weight

There is no such instrument in the portfolio

#### Currency exposure:



### Bonds by tenor:



### INVESTMENT HORIZON:

uggested minimum investment period: 3 months 6 months 1 year Risk and Reward Profile: very low low moderate intermediate significant very high

