

AEGON International Equity Fund EUR series

GENERAL INFORMATION

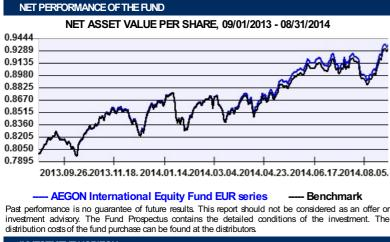
Fund Manager:	AEGON Hungary Fund Manager Ltd.
Custodian:	Citibank Europe plc Magyarországi Fióktelepe
Main distributor:	AEGON Hungary Fund Manager Ltd.
Benchmark composition:	47.5% S&P 500 INDEX + 47.5% STOXX 50 Index + 5% RMAX Index
ISIN code:	HU0000705918
Start:	10/29/2007
Currency:	EUR
Total Net Asset Value of the whole Fund:	11,096,232,189 HUF
Net Asset Value of EUR series:	57,155 EUR
Net Asset Value per unit:	0.936647 EUR


INVESTMENT POLICY OF THE FUND:

The fund aims to profit from the return on global equity market investments, through share price gains and dividend income. The bulk of its portfolio is made up of the publicly listed shares of foreign companies. When building the fund's portfolio, beyond the minimum statutory requirements, the principles of safety and maximum diversification (the spreading of risk) are observed. Accordingly, the fund primarily buys publicly issued foreign securities that are listed on foreign stock exchanges, and secondarily, it may also invest in shares issued by Hungarian companies. The fund management company, exercising all due care, based on its own judgement and decisions, and while observing the relevant legal provisions and the limitations stipulated in the Fund Documentation, determines the means of utilising the fund's resources, and the weights of the various investments within the portfolio, with a view to ensuring that the fund - in line with our expectations with regard to future risks and returns - achieves its objective in the long term. However, the fund is managed on the premise that when compiling the portfolio, it is shares that determine the nature of the fund. Accordingly, the proportion of shares that may be kept in the fund at any given moment may reach the prevailing statutory maximum. The fund management company is permitted, at its own discretion, to hedge all or a part of its currency risks with forward currency positions, in compliance with the statutory requirements. When compiling the share portfolio, taking into consideration the macroeconomic environment of the investment markets, the aim is to build up a long-term investment portfolio primarily on the basis of fundamental analyses. In accordance with the current legislation, the proportion of shares in the portfolio may be up to 100%.

DISTRIBUTORS

AEGON Magyarország Befektetési Alapkezelő Zrt., AEGON Životná poisťovňa, a.s., Codex Tőzsdeügynökség és Értéktár Zrt., CONCORDE Értékpapír Zrt., Raiffeisen Bank Zrt





MARKET SUMMARY:

Equity markets closed a rollercoaster month starting with steep declines followed by a solid recovery during the second half of August. The newsflow was once again about the further escalation of the crisis in Ukraine. European markets were hit hard on fears of sluggish growth outlook also exaggerated by sanction related worries and anaemic corporate earnings. US equity markets showed more resilience as the S&P kept outperforming the German DAX on solid macro data and substantially healthier corporate earnings trends. Chinese equities also showed relative strength amid the selloff, primarily supported by attractive valuations in historical terms. The Euro depreciated further against the USD hitting 12-month lows, while precious metals edged lower in USD terms. Regardless of the ongoing military conflicts in Iraq, crude prices remained under pressure due to fears of sluggish growth prospects throughout Europe.

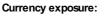
ASSET ALLOCATION OF THE FUND ON 08/31/2014

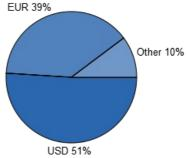
Asset type	Weight			
Collective securities	76.60 %			
International equities	18.28 %			
Hungarian equities	1.32 %			
T-bills	0.28 %			
Repos	2.02 %			
Current account	1.06 %			
Receivables	0.52 %			
Liabilities	-0.05 %			
Market value of open derivative positions	-0.03 %			
total	100,00 %			
Derivative products	1.70 %			
Net corrected leverage	100.03 %			
TOP 5 POSITIONS				
Vanguard S&P500 ETF				
iShares Stoxx Europe 50 ETF				
I Shares S&P 500 Index Fund				
SPDR S&P 500 ETF (USD)				

'DR S&P 500 E IF (USD) iShares SP500 Value ETF Assets with over 10% weight

Vanguard S&P500 ETF

iShares Stoxx Europe 50 ETF





NET YIELD PERFORMANCE OF THE FLIND

Interval	Yield of note	Benchmark yield	
From start	-1.44 %	3.12 %	
2013	16.05 %	18.93 %	
2012	10.20 %	10.65 %	
2011	-14.06 %	-6.09 %	
2010	18.71 %	17.44 %	
2009	19.82 %	25.10 %	
2008	-43.43 %	-33.72 %	
RISK INDICATORS FOR THE LAST 12 MONTHS:			

9.34 % Annualized standard deviation of the fund's weekly yields: Annualized standard deviation of the benchmark's weekly yields: 9.29 %