# AEGON IstanBull Equity Fund PLN series

## GENERAL INFORMATION

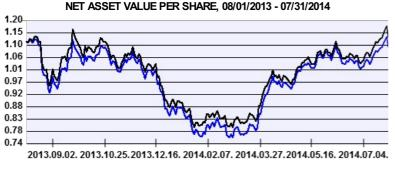
Fund Manager:	AEGON Hungary Fund Manager Ltd.
Custodian:	Citibank Europe plc Magyarországi Fióktelepe
Main distributor:	AEGON Hungary Fund Manager Ltd.
Benchmark composition:	95% TR20I Index + 5% ZMAX Index
ISIN code:	HU0000710165
Start:	06/18/2012
Currency:	PLN
Total Net Asset Value of the whole Fund:	7,533,061,870 HUF
Net Asset Value of PLN series:	59,342,383 PLN
Net Asset Value per unit:	1.097774 PLN
INVESTMENT POLICY OF THE FUND:	

The fund aims to share in the yields of the Turkish equity market, and to profit from Turkey's economic growth through share price gains and dividend income. Given the risk profiles of the equity investments, the fund is classified as a high-risk investment. The fund manager's intentions are that the fund's portfolio should consist predominantly of the publicly traded shares of foreign-domiciled companies. The primary investment targets are the stock exchange-traded shares of companies that maintain an active presence in Turkey, or that generate a substantial proportion of their revenues in the Turkish market. When building the fund's portfolio, beyond the minimum statutory requirements, the principles of safety and maximum diversification (the spreading of risk) are observed. The fund management company, exercising all due care, determines the means of utilising the fund's resources on the basis of its own judgement and decisions, while observing the relevant legal provisions and the limitations stipulated in the Fund Documentation and by taking into account the macroeconomic environment of the investment markets, relying primarily on fundamental analysis. When compiling the portfolio, it is shares that determine the nature of the fund, and thus the proportion of shares that may be held in the fund at any given moment may reach the prevailing statutory maximum. When determining the weights, within the equity investments, of shares traded in the Turkish market, we aim to ensure that the fund - in line with our expectations with regard to future risks and yields - achieves its objective, which is to outperform the benchmark advertised by the fund, over the longer term. The fund records its assets in forint; the fund management company may, at its own discretion, choose to hedge all or a part of its currency risks with forward currency positions, in compliance with the applicable statutory requirements. Under the current legislation the proportion of shares in the portfolio may be up to 100%

### DISTRIBUTORS

AEGON Towarzystwo Ubezpieczen na Zycie Spolka		
NET YIELD PERFORMANCE OF THE FUND:		
Yield of note	Benchmark yield	
4.50 %	6.12 %	
-30.49 %	-28.32 %	
	NCE OF THE FUND: Yield of note 4.50 %	

NET PERFORMANCE OF THE FUND



#### ----- AEGON IstanBull Equity Fund PLN series ----- Benchmark

Past performance is no guarantee of future results. This report should not be considered as an offer or investment advisory. The Fund Prospectus contains the detailed conditions of the investment. The distribution costs of the fund purchase can be found at the distributors.

## MARKET SUMMARY:

The global equity rally lost steam in July with several equity indices retreating from major tops during the second half of the month. Ukraine was once again in focus as the crisis intensified with the downing of the Malaysian plane. The further round of EU and US sanctions imposed on Russian economy proved to be the first ones materially affecting key sectors and listed companies. The set of US macro data published in July remained solid , while the FED went on with downsizing its QE programme in line with expectations. The US earnings season painted a relatively healthy picture compared to consensus estimates, while European companies once again failed to surpass expectations on the revenues level, which kept supporting the outperformance of US indices compared to European equities - the latter also negatively affected by Russian sanctions.

The Turkish equity market outperformed the global markets, where the correction has started already. The reason of the outperformance is the outflow from Russia, which flowed into the Turkish market. The GDP growth expectations grew despite the fact that PMI is under the 50 level threshold. Primarily the banking sector performed well. Investors expect moderate rate cut period.

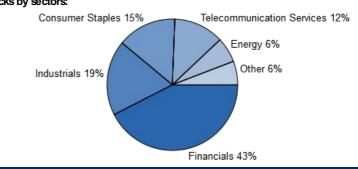
ASSET ALLOCATION OF THE FUND ON 07/31/2014		
Asset type	Weight	
International equities	94.09 %	
Current account	6.07 %	
Liabilities	-0.15 %	
total	100,00 %	
Derivative products	0.00 %	
Net corrected leverage	100.03 %	
TOP 5 POSITIONS		
HALKBANK		
TURKCELL ILETISIM HIZMET AS		
AKBANK T.S.A.		
BIRLESIK MAGAZALAR		
TURKIYE IS BANKASI-C		
Assets with over 10% weight		

## HALKBANK

TURKCELL ILETISIM HIZMET AS

AKBANK T.S.A.

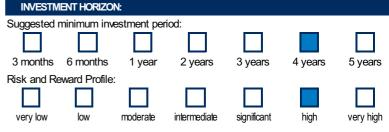
Stocks by sectors:



#### **RISK INDICATORS FOR THE LAST 12 MONTHS:**

Annualized standard deviation of the fund's weekly yields: 31.22 %

Annualized standard deviation of the benchmark's weekly yields: 29.22 %



EGON Befektetési Alapkezelő

