AEGON Central European Credit Fund R series



GENERAL INFORMATION

Fund Manager: AEGON Hungary Fund Manager Ltd. Citibank Europe plc Magyarországi Custodian:

Fióktelepe

Main distributor: AEGON Hungary Fund Manager Ltd.

Benchmark composition: 100% RMAX Index + 1%

HU0000712260 ISIN code: 07/16/2013 Start: Currency: HUF

20.985.209.812 HUF

Total Net Asset Value of the whole

Net Asset Value of R series: 616.139.080 HUF Net Asset Value per unit: 1.080455 HUF

INVESTMENT POLICY OF THE FUND:

The fund's investment objective is to provide investors with a higher return than that attainable in the domestic money market, primarily by investing in the bond market of the Central and Eastern European region. The fund's bond investments are mainly concentrated in the corporate and mortgage bond markets, but government securities issued in foreign currency are also potential investment targets. Forint-denominated Hungarian government securities are only held for liquidity management purposes. The fund may also buy into other investment funds that invest in the above markets. The achievement of a higher return than would be attainable in the Hungarian government securities market is made possible by the better diversification, the additional yield from the premiums of the bonds, and, in a favourable market environment, by the price gains resulting from the narrowing of the premiums. The fund's general risk level and the asset allocation between the three main areas of investment is determined on the basis of a regular market analysis and situational analysis relating to four main aspects (fundamentals, valuation levels, market sentiment, technical factors). The in-depth analysis is also an important factor in the selection of the individual securities by region, sector and interest risk. In the course of selecting the individual securities, a thorough financial analysis is also essential to determine the creditworthiness of the issuer. Risk management and the regular monitoring of the issuers are of key importance to the fund. When compiling the fund's portfolio we aim to achieve a moderate risk profile, primarily purchasing investment-grade securities. The fund only buys lower-rated instruments in limited proportions. The fund may only conclude derivative transactions for the purpose of hedging or ensuring an efficient portfolio structure. The fund may also hold unleveraged collective investments linked to derivative indexes. The fund also has the option of taking on a substantial currency exposure, which will ordinarily be fully hedged, although depending on market circumstances the fund may even have an open currency position. The fund management company, exercising all due care, based on its own judgement and decisions, and while observing the relevant legal provisions and the limitations stipulated in the Fund Documentation, determines the means of utilising the fund's resources, and the weights of the various investments within the portfolio, with a view to ensuring that the fund - in line with our expectations with regard to future risks and returns - achieves its objective in the long

DISTRIBUTORS

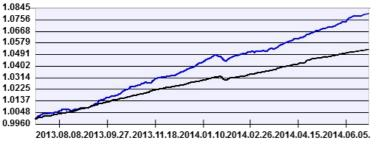
Raiffeisen Bank 7rt

NET YIELD PERFORMANCE OF THE FUND:

Interval	Yield of note	Benchmark yield
From start	8.05 %	5.30 %
1 month	0.70 %	0.35 %
3 months	2.23 %	1.29 %
6 months	3.94 %	2.43 %

NET PERFORMANCE OF THE FUND

NET ASSET VALUE PER SHARE, 07/16/2013 - 06/30/2014



AEGON Central European Credit Fund R series

Past performance is no guarantee of future results. This report should not be considered as an offer or investment advisory. The Fund Prospectus contains the detailed conditions of the investment. The distribution costs of the fund purchase can be found at the distributors.

MARKET SUMMARY:

June has turned in another positive performance across emerging markets fixed income. However, many credits have traded tighter and the indices ended at 284 bps for sovereigns and 297 bps for corporates, a tightening of 7 bps and 10 bps respectively during the month. Tensions in eastern Ukraine have continued to erupt frequently as Ukrainian authorities in Kiev has attempted to re-gain administrative control of cities. Should the status guo of low intensity conflict continue and no serious escalation in sanctions occurs, emerging markets assets can continue trending higher. Global growth remains weak, while tensions in eastern Ukraine continue to simmer, with sanctions on Russia from the US and Europe taking a backseat in priorities. The string of economic data for May has affirmed the slowdown in global growth. The regional exception within EM has been the CEE region which is seeing growth. Investors are increasingly focused on the medium-term EM fundamental challenges, and less so on US monetary policy. Russia-Ukraine and Iraq conflict remains the near-term risk for emerging markets.

ASSET ALLOCATION OF THE FUND ON 06/30/2014

Asset type	Weight		
Corporate bonds	47.66 %		
T-bills	27.73 %		
Government bonds	16.44 %		
Mortgage debentures	11.66 %		
Collective securities	0.14 %		
Liabilities	-4.74 %		
Current account	1.60 %		
Repos	0.10 %		
Market value of open derivative positions	-0.58 %		
total	100,00 %		
Derivative products	73.55 %		
Net corrected leverage	107.95 %		

TOP 3 POSITIONS

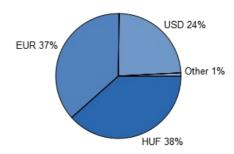
MOL 2017/04/20 5,875% (MOL Nyrt.)

MFB 2016/05 5,875% (Magyar Fejlesztési Bank Zrt.) MNB140702 (Magyar Nemzeti Bank Rt. (Budapest))

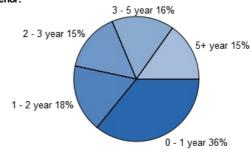
Assets with over 10% weight

There is no such instrument in the portfolio

Currency exposure:



Bonds by tenor:



RISK INDICATORS FOR THE LAST 12 MONTHS:

Annualized standard deviation of the fund's weekly vields: Annualized standard deviation of the benchmark's weekly yields: 0.47 %

INVESTMENT HORIZON:

Suggested minimum investment period: 3 months 6 months 1 year 2 years 3 years 4 years 5 years Risk and Reward Profile: significant very low moderate intermediate very high

