

AEGON International Equity Fund EUR series

GENERAL INFORMATION

Fund Manager:	AEGON Hungary Fund Manager Ltd.			
Custodian:	Citibank Europe plc Magyarországi Fióktelepe			
Main distributor:	AEGON Hungary Fund Manager Ltd.			
Benchmark composition:	47.5% S&P 500 INDEX + 47.5% STOXX 50 Index + 5% RMAX Index			
ISIN code:	HU0000705918			
Start:	10/29/2007			
Currency:	EUR			
Total Net Asset Value of the whole Fund:	8,922,879,810 HUF			
Net Asset Value of EUR series:	55,072 EUR			
Net Asset Value per unit:	0.871445 EUR			

INVESTMENT POLICY OF THE FUND:

The fund aims to profit from the return on global equity market investments, through share price gains and dividend income. The bulk of its portfolio is made up of the publicly listed shares of foreign companies. When building the fund's portfolio, beyond the minimum statutory requirements, the principles of safety and maximum diversification (the spreading of risk) are observed. Accordingly, the fund primarily buys publicly issued foreign securities that are listed on foreign stock exchanges, and secondarily, it may also invest in shares issued by Hungarian companies. The fund management company, exercising all due care, based on its own judgement and decisions, and while observing the relevant legal provisions and the limitations stipulated in the Fund Documentation, determines the means of utilising the fund's resources, and the weights of the various investments within the portfolio, with a view to ensuring that the fund - in line with our expectations with regard to future risks and returns - achieves its objective in the long term. However, the fund is managed on the premise that when compiling the portfolio, it is shares that determine the nature of the fund. Accordingly, the proportion of shares that may be kept in the fund at any given moment may reach the prevailing statutory maximum. The fund management company is permitted, at its own discretion, to hedge all or a part of its currency risks with forward currency positions, in compliance with the statutory requirements. When compiling the share portfolio, taking into consideration the macroeconomic environment of the investment markets, the aim is to build up a long-term investment portfolio primarily on the basis of fundamental analyses. In accordance with the current legislation, the proportion of shares in the portfolio may be up to 100%.

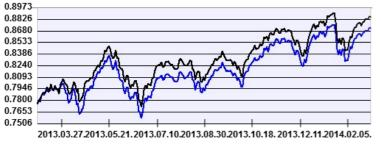
DISTRIBUTORS

AEGON Magyarország Befektetési Alapkezelő Zrt., AEGON Životná poisťovňa, a.s., Codex Tőzsdeügynökség és Értéktár Zrt., CONCORDE Értékpapír Zrt., Raiffeisen Bank Zrt.

NET YIELD PERFORM	MANCE OF THE FUND:	
Interval	Yield of note	Benchmark yield
From start	-2.67 %	2.27 %
2013	16.05 %	18.93 %
2012	10.20 %	10.65 %
2011	-14.06 %	-6.09 %
2010	18.71 %	17.44 %
2009	19.82 %	25.10 %
2008	-43.43 %	-33.72 %

NET PERFORMANCE OF THE FUND

NET ASSET VALUE PER SHARE, 03/01/2013 - 02/28/2014



----- AEGON International Equity Fund EUR series ----- Benchmark

Past performance is no guarantee of future results. This report should not be considered as an offer or investment advisory. The Fund Prospectus contains the detailed conditions of the investment. The distribution costs of the fund purchase can be found at the distributors.

RISK INDICATORS FOR THE LAST 12 MONTHS:

Annualized standard deviation of the fund's weekly yields: 11.75 % Annualized standard deviation of the benchmark's weekly yields: 11.76 %

MARKET SUMMARY:

Following the weak start of the year, investors were more optimistic in February. S&P500 hit new high thanks to better than expected earnings season. There was an upward correction in the European equity markets too, however these indices didn't reach new highs and the released macro data showed less convincing picture.

The latest Chinese macro data signal further weakening of the economy, however the crude oil closed the month higher. Precious metals continued to strengthen further since the beginning of the year. USD weakened again after the correction in January and sank close to 2-year low against euro.

ASSET ALLOCAT	
ASSELALLOGAL	ND ON 02/20/2014

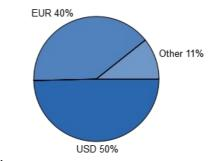
Asset type	Weight			
Collective securities	77.87 %			
International equities	18.42 %			
Hungarian equities	0.61 %			
Repos	1.59 %			
Current account	1.47 %			
Receivables	0.17 %			
Liabilities	-0.11 %			
Market value of open derivative positions	-0.01 %			
total	100,00 %			
Derivative products	2.08 %			
Net corrected leverage	100.04 %			
TOP 5 POSITIONS				

iShares Stoxx Europe 50 ETF Vanguard S&P500 ETF Amundi Stoxx Europe 50 ETF I Shares S&P 500 Index Fund SPDR S&P 500 ETF (USD)

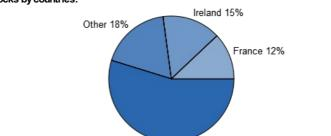
As	sets wit	h over 1	0% we	iaht
	~~~~		0,0100	

iShares Stoxx Europe 50 ETF Vanguard S&P500 ETF

Currency exposure:



Stocks by countries:



United States 55%



EGON Befektetési Alapkezelő