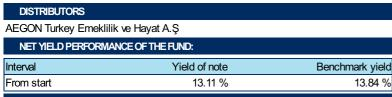
AEGON IstanBull Equity Fund TRY series

GENERAL INFORMATION

Fund Manager:	AEGON Hungary Fund Manager Ltd.
Custodian:	Citibank Europe plc Magyarországi Fióktelepe
Main distributor:	AEGON Hungary Fund Manager Ltd.
Benchmark composition:	95% TR20I Index + 5% ZMAX Index
ISIN code:	HU0000710173
Start:	02/20/2012
Currency:	TRY
Total Net Asset Value of the whole Fund:	6,481,330,945 HUF
Net Asset Value of TRY series:	1,397,055 TRY
Net Asset Value per unit:	1.232125 TRY

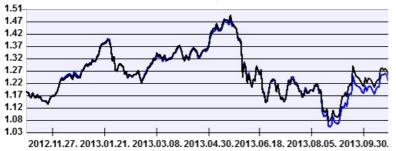
INVESTMENT POLICY OF THE FUND:

The fund aims to share in the yields of the Turkish equity market, and to profit from Turkey's economic growth through share price gains and dividend income. Given the risk profiles of the equity investments, the fund is classified as a high-risk investment. The fund manager's intentions are that the fund's portfolio should consist predominantly of the publicly traded shares of foreign-domiciled companies. The primary investment targets are the stock exchange-traded shares of companies that maintain an active presence in Turkey, or that generate a substantial proportion of their revenues in the Turkish market. When building the fund's portfolio, beyond the minimum statutory requirements, the principles of safety and maximum diversification (the spreading of risk) are observed. The fund management company, exercising all due care, determines the means of utilising the fund's resources on the basis of its own judgement and decisions, while observing the relevant legal provisions and the limitations stipulated in the Fund Documentation and by taking into account the macroeconomic environment of the investment markets, relying primarily on fundamental analysis. When compiling the portfolio, it is shares that determine the nature of the fund, and thus the proportion of shares that may be held in the fund at any given moment may reach the prevailing statutory maximum. When determining the weights, within the equity investments, of shares traded in the Turkish market, we aim to ensure that the fund - in line with our expectations with regard to future risks and yields - achieves its objective, which is to outperform the benchmark advertised by the fund, over the longer term. The fund records its assets in forint; the fund management company may, at its own discretion, choose to hedge all or a part of its currency risks with forward currency positions, in compliance with the applicable statutory requirements. Under the current legislation the proportion of shares in the portfolio may be up to 100%



NET PERFORMANCE OF THE FUND

NET ASSET VALUE PER SHARE, 11/01/2012 - 10/31/2013



- AEGON IstanBull Equity Fund TRY series ----- Benchmark

Past performance is no guarantee of future results. This report should not be considered as an offer or investment advisory. The Fund Prospectus contains the detailed conditions of the investment. The distribution costs of the fund purchase can be found at the distributors.

MARKET SUMMARY:

October started with a correction in the equity markets, the investors concerns was primarily based on the unsolved American budget problems. In the second half of the month the rally was continued due to the improving global macro picture and the equity-bond rotation and several indices reached historical highs. The FED tapering has been cancelled again, but at the same time equity and FX investors reacted sharply on the American macro data announced at the end of October and it caused intensive USD appreciation.

The Turkish equity market performed the same like emerging markets and increased by 3,9%, however, it outperformed the MSCI World index by 1,2% in HUF terms. The investors took underweight positions in the Turkish equities. During the month the Turkish equity market can't broke the 200 day moving average. Several SPO is expected in the near future and it could put pressure on the market.

ASSET ALLOCATION OF THE FUND ON 10/31/2013

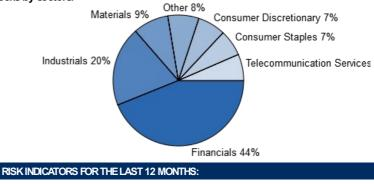
Asset type	Weight
International equities	93.22 %
Receivables	9.65 %
Liabilities	-7.82 %
Current account	4.76 %
Repos	0.21 %
total	100,00 %
Derivative products	0.00 %
Net corrected leverage	99.94 %
TOP 5 POSITIONS	

	TOP	5
AKBANK T.S.A.		
HALKBANK		
TURKIYE IS BANKASI-C		
TURKIYE GARANTI BANKASI		
TURKCELL ILETISIM HIZMET AS	5	

Assets with over 10% weigh	nt
----------------------------	----

There is no such instrument in the portfolio

Stocks by sectors:



Annualized standard deviation of the fund's weekly yields: 28.26 % Annualized standard deviation of the benchmark's weekly yields: 28.72 %





