
# AEGON IstanBull Equity Fund TRY series

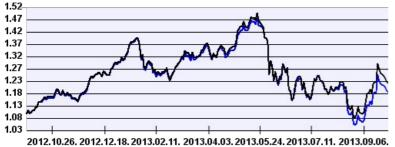
# GENERAL INFORMATION

Fund Manager:	AEGON Hungary Fund Manager Ltd.
Custodian:	Citibank Europe plc Magyarországi Fióktelepe
Main distributor:	AEGON Hungary Fund Manager Ltd.
Benchmark composition:	95% TR20I Index + 5% ZMAX Index
ISIN code:	HU0000710173
Start:	02/20/2012
Currency:	TRY
Total Net Asset Value of the whole Fund:	6,192,162,506 HUF
Net Asset Value of TRY series:	1,340,303 TRY
Net Asset Value per unit:	1.182073 TRY

## INVESTMENT POLICY OF THE FUND:

The fund aims to share in the yields of the Turkish equity market, and to profit from Turkey's economic growth through share price gains and dividend income. Given the risk profiles of the equity investments, the fund is classified as a high-risk investment. The fund manager's intentions are that the fund's portfolio should consist predominantly of the publicly traded shares of foreign-domiciled companies. The primary investment targets are the stock exchange-traded shares of companies that maintain an active presence in Turkey, or that generate a substantial proportion of their revenues in the Turkish market. When building the fund's portfolio, beyond the minimum statutory requirements, the principles of safety and maximum diversification (the spreading of risk) are observed. The fund management company, exercising all due care, determines the means of utilising the fund's resources on the basis of its own judgement and decisions, while observing the relevant legal provisions and the limitations stipulated in the Fund Documentation and by taking into account the macroeconomic environment of the investment markets, relying primarily on fundamental analysis. When compiling the portfolio, it is shares that determine the nature of the fund, and thus the proportion of shares that may be held in the fund at any given moment may reach the prevailing statutory maximum. When determining the weights, within the equity investments, of shares traded in the Turkish market, we aim to ensure that the fund - in line with our expectations with regard to future risks and yields - achieves its objective, which is to outperform the benchmark advertised by the fund, over the longer term. The fund records its assets in forint; the fund management company may, at its own discretion, choose to hedge all or a part of its currency risks with forward currency positions, in compliance with the applicable statutory requirements. Under the current legislation the proportion of shares in the portfolio may be up to 100%





#### - AEGON IstanBull Equity Fund TRY series ----- Benchmark

Past performance is no guarantee of future results. This report should not be considered as an offer or investment advisory. The Fund Prospectus contains the detailed conditions of the investment. The distribution costs of the fund purchase can be found at the distributors.

#### MARKET SUMMARY:

Equity markets kept rising in September, primarily supported by a worldwide rise in economic leading indicators, particularly China macro showed further signs of recovery. The newsflow was supportive, Middle East tensions quickly eased as Syria accepted a Russian proposal to give up chemical weapons, which put pressure on oil prices, on the other hand. Uncertainties of the QE downsizing schedule also brought in volatility, however, the surprisingly dovish FED meeting as well as Summers' withdrawal from the FED chairman race sparked a relief rally in risk assets with several equity indices surging to new all-time highs in September, but struggled finding further support.

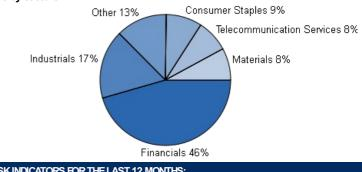
After the 30 percent fall since the May peaks, the Turkish equity market turned into positive direction in September, however, in the second half of the month it suffered from a correction again. The Turkish equity market is oversold and the current valuation is attractive.

ASSET ALLOCATION OF THE FUND ON 09/30/2013		
Asset type	Weight	
International equities	99.01 %	
Current account	1.62 %	
Liabilities	-0.86 %	
Repos	0.24 %	
total	100,00 %	
Derivative products	0.00 %	
Net corrected leverage	100.62 %	
TOP 5 POSITIONS		

Assets with over 10% weight
TURKCELL ILETISIM HIZMET AS
BIRLESIK MAGAZALAR
TURKIYE IS BANKASI-C
AKBANK T.S.A.
HALKBANK

There is no such instrument in the portfolio

Stocks by sectors:



### RISK INDICATORS FOR THE LAST 12 MONTHS:

Annualized standard deviation of the fund's weekly yields: 28.09 % Annualized standard deviation of the benchmark's weekly yields: 28.52 %

