VIG MegaTrend Equity Investment Fund

PI series PLN MONTHLY report - 2024 NOVEMBER (made on: 11/30/2024)



INVESTMENT POLICY OF THE FUND

The fund aims to profit from global megatrends that extend beyond economic cycles. Such trends may include demographic changes (ageing society, developing markets), efficiency gains due to scarce resources (renewable resources, energy efficiency), urbanisation, or even technological innovation. The fund aims to achieve its objectives through equity-type instruments, primarily exchange-traded funds (ETFs), equities and open-ended public investment funds. Megatrends are long-term changes that have a lasting impact on our social and economic environment. The fund aims to share in the profit growth of companies that could be winners in these processes. Megatrends are long-term processes that extend beyond normal economic cycles, are usually global and affect the whole world. Consequently, the fund does not have a geographical specification. As the fund aims to profit from long-term growth and has significant exposure to stock markets, it is recommended for risk-taking investors with a long-term investment horizon. The Fund holds its assets in euro. The Fund invests only in investments where the expense ratio remains below 2.5%, but always aims to keep the average fees charged on the underlying collective investment instruments below 1%. The fund also does not have a geographical specification, and thus no typical currency composition. The target currency of the Fund is therefore the settlement currency of the benchmark index (USD). Due to the strategy of the Fund, it may also invest in assets denominated in foreign currency. The Fund may hedge some or all of its foreign currency risk using forward currency positions against the target currency, i.e. the settlement currency of the benchmark (USD). The Fund Manager has a discretionary right to reduce the foreign currency risk of positions denominated in a currency other than the target currency, depending on market developments, by entering into hedge transactions. In addition, the use of equity and index futures is permitted in order to effectively build the Fund's

MARKET SUMMARY

The Fund performed well last month. At the beginning of November, a smoother-than-expected Republican victory led investors to buy US equities vigorously. In particular, sectors benefiting from deregulation, an improved economic growth outlook and higher inflation expectations performed well, setting new records for index levels. Overall, the US equity market has never reacted to an election result with such a strong rise. The anticipated tax cuts may be most beneficial for small capitalization stocks and consumer cyclical goods producers, and in addition, several players in the technology industry, especially software and intellectual property producers, are less exposed to a tax-cap type trade war, so we have continued to rotate the Fund in this direction. In addition, the world's most valuable company and one of the largest exposures in our portfolio, Nvidia, reported for the month. The "weapons supplier of the AI war" reported strong quarterly results, with revenue of \$35.1 billion and adjusted earnings of 81 cents per share, which exceeded analyst expectations. Revenue from data centers doubled and demand for the company's Blackwell chips was seen as exceptionally high. However, the revenue forecast of \$37.5 billion for the fourth quarter was slightly below the market's most optimistic expectations, partly due to rising chip manufacturing costs. On a non-sectoral adjusted basis, US equities continue to trade at much higher prices relative to other developed countries, partly due to the fact that US technology giants' profits have been on a steady upward trend in recent years and these companies have much lower earnings volatility, i.e. are less affected by economic cycles. However, it is a warning sign for the long-term outlook for US equity markets that the equity risk premium dipped into negative territory in November. Artificial intelligence companies still make up one of the most prominent themes in the Fund's portfolio, but we are also confident in companies involved in uranium mining, water managemen

GENERAL INFORMATION

Fund Manager:	VIG Investment Fund Management Hungary
Custodian:	Unicredit Bank Hungary Zrt.
Main distributor:	VIG Investment Fund Management Hungary
Benchmark composition:	100% MSCI AC World Daily Total Return Net USD Index
ISIN code:	HU0000724679
Start:	06/09/2020
Currency:	PLN
Net Asset Value of the whole Fund:	67,469,960 EUR
Net Asset Value of PI series:	3,696,708 PLN
Net Asset Value per unit:	1.538878 PLN


DISTRIBUTORS



ASSET ALLOCATION OF THE FUND		
Asset	Weight	
Collective securities	64.84 %	
International equities	23.86 %	
T-bills	6.94 %	
Current account	4.40 %	
Receivables	0.23 %	
Liabilities	-0.15 %	
Market value of open derivative positions	-0.12 %	
Total	100,00 %	
Derivative products	10.47 %	
Net corrected leverage	110.40 %	

Assets with over 10% weight

There is no such instrument in the portfolio



Lower risk

Higer risk

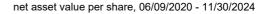
VIG MegaTrend Equity Investment Fund

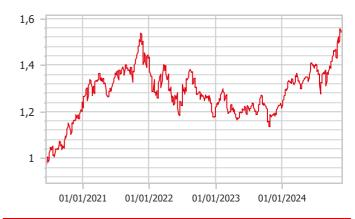


PI series PLN MONTHLY report - 2024 NOVEMBER (made on: 11/30/2024)

NET YIELD PERFORMANCE OF THE SERIES				
Interval	Yield of note	Benchmark yield		
YTD	24.57 %	24.70 %		
From launch	10.11 %	13.63 %		
1 month	7.42 %	5.61 %		
3 months	12.08 %	9.49 %		
2023	4.74 %	9.25 %		
2022	-17.44 %	-11.41 %		
2021	15.13 %	28.21 %		

NET PERFORMANCE OF THE SERIES





RISK INDICATORS	
Annualized standard deviation of the fund's weekly yields- based on 1 year	14.45 %
Annualized standard deviation of the benchmark's weekly yields- based on 1 year	12.34 %
Annualized standard deviation of the fund's weekly yields- based on 3 year	17.09 %
Annualized standard deviation of the fund's weekly yields- based on 5 year	16.41 %
WAM (Weighted Average Maturity)	0.00 years
WAL (Weighted Average Life)	0.00 years

TOP 10 POSITIONS

Asset	Туре	Counterparty / issuer	Maturity	
US T-Bill 12/26/24	zero coupon	USA	12/26/2024	6.94 %
Global X US Infrastructure Dev UCITS ETF	investment note	Global X U.S. Infrastructure Development ETF		5.90 %
SPDR S&P Insurance ETF	investment note	SPDR S&P Insurance ETF		5.07 %
EuroPE 600 Stoxx Insurance ETF	investment note	EuroPEstoxx 600 Insurance ETF		4.56 %
L&G Artificial Intelligence UCITS ETF	investment note	L&G Artificial Intelligence UCITS ETF		4.49 %
NASDAQ 100 E-MINI Dec24 Buy	derivative	Erste Bef. Hun	12/20/2024	4.13 %
Global X Uranium UCITS ETF	investment note	Global X Uranium UCITS ETF		3.40 %
S&P500 EMINI FUT Dec24 Buy	derivative	Erste Bef. Hun	12/20/2024	3.40 %
First Trust NASDAQ Clean Edge Smart Grid Infrastruc UCITS ETF	ture investment note	First Trust Nasdaq Smart Grid Infras. UCITS ETF		3.40 %
First Trust Nasdaq Cybersecurity UCITS ETF Acc	investment note	First Trust Nasdaq Cybersecurity UCITS ET	F	2.97 %

Legal declaration

The recent document qualifies as Portfolio Report according to the Kbftv. requirements. It contains the following elements based on the last net asset value of the reporting month: presentation of the assets of the fund regarding asset type of portfolio investment and regarding other categories detailed in its investment policy; list of assets (issuers) representing more than 10% of the portfolio; net asset value of the fund, including the cumulated and the calculated value per unit share. Investors are kindly advised, that past performance of the fund does not guarantee future performance. The returns presented are to be considered without applicable taxes, distribution fees and commissions, fees related to account keeping and other costs in relation with holding an investment fund unit. Information presented in the Portfolio Report are for information purposes only, not intended to serve as investment advice, or any other offer. Investors are kindly advised to carefully read the Key Investors Document and Prospectus of the fund, in order to understand the risks of investing into the fund, and to be able to make an informed investor decision. The referred documents are available at the distribution locations and on the official website of VIG Fund Management Zrt. VIG Investment Fund Management Hungary | 1091 Budapest, Üllői út 1. | +36 1 477 4814 | alapkezelo@am.vig | www.vigam.hu