VIG Ozon Annual Capital Protected Investment Fund



I series HUF MONTHLY report - 2024 SEPTEMBER (made on: 09/30/2024)

INVESTMENT POLICY OF THE FUND

The Fund aims to achieve a higher return than that of short-term bonds by investing in bonds of low volatility and limited-risk profile issued or guaranteed by certain specified states, quasi-sovereign corporations, national banks or supranational institutions. The Fund invests most of its available assets in low-risk instruments, i.e. bonds issued or guaranteed by the Hungarian state or states with a credit rating at least equal to or better than the latter's latest rating (or by their debt management agencies), quasi-sovereign companies, national banks or supranational institutions. The Fund may hold bank deposits, or cash, and enter into repo and reverse repo transactions. The maximum interest rate risk with respect to the Fund as a whole (i.e. its duration) is 3 years, while the weighted average maturity of the individual securities is a maximum of 10 years. For bonds denominated in currencies other than Hungarian forint, the asset manager seeks to fully hedge the foreign exchange risk, and may only deviate from this at the expense of risky assets (i.e. in the case of foreign exchange under/over-hedging). The Fund uses a small portion of its available assets to purchase risky instruments – domestic and foreign equities, equity indexes, higher risk bonds, foreign exchange, commodity market products and collective investment securities on the spot and futures markets. The Fund may enter into both long and short trades. Based on the approach followed when purchasing risky assets, the Fund is an absolute return fund: it selects investment options with the best possible expected return/risk ratio from the options available to it on the domestic and international money and capital markets. There is no possibility for making individual investor decisions in respect of the Fund.

MARKET SUMMARY

US equity markets started September at near-peak levels in a seasonally weak September, but saw a significant correction in the middle of the month. The soft-landing narrative held at the beginning of the month as the inflation was lower than expected. Investors waited for the Fed rate decision with more attention than usual, and a 25 bps cut in line with the soft-landing was more likely at the beginning of the month. This was supported by positive macro data such as low inflation and GDP growth forecasts. However, the labor market data showed a worrying sign, with employment growth slowing down, leading the Fed to finally cut rates by 50 basis points. The stock market reacted positively to the higher cut. The decision contributed to a temporary weakening of the dollar and a decline in short term yields.

In Hungary, the gradual moderation in inflation was a positive, but the slowdown in Hungarian exports, especially of automotive products, further worsened the economic outlook. The forint exchange rate fluctuated, mainly due to uncertainties surrounding international interest rate decisions. Overall sentiment was strongly influenced by the international economic slowdown and fears of a recession in Europe. Easing energy prices helped the Hungarian economy, but industrial production and domestic consumption remained under pressure, limiting the growth potential of markets. The MNB cut its base rate by another 25 basis points to 6.50%.

The fund remained active during the month. For domestic short duration bonds, we started to prepare for the 2024/C government bond maturity in October, so we bought HTBs and short government bonds maturing in 2026: the significant maturity in October, combined with the interest rate cut cycle, expected issuance and regulatory requirements, could further drive down domestic short yields. In addition, we opened equity index shorts on the weak US labor market data, but later our exposure was stopped out because of the 50bp US rate cut, which, although it protected us from further losses and thus proved to be the right move, overall caused an underperformance of 30-40bp in the fund over the month. Towards the end of the month, the fund added commodity exposure, as pricing is very favorable here, there is a huge short position in oil and geopolitical tensions could help this asset class.

GENERAL INFORMATION

Fund Manager:	VIG Investment Fund Management Hungary
Custodian:	Unicredit Bank Hungary Zrt.
Main distributor:	VIG Investment Fund Management Hungary
Benchmark composition:	100% RMAX Index + 0.5%
ISIN code:	HU0000731385
Start:	01/02/2023
Currency:	HUF
Net Asset Value of the whole Fund:	9,169,090,514 HUF
Net Asset Value of I series:	6,537,901,602 HUF
Net Asset Value per unit:	1.221517 HUF

DISTRIBUTORS

VIG Asset Management Hungary Plc.

SUGGESTED MINIMUM INVESTMENT PERIOD						
3 mths	6 mths	1 yr	2 yr	3 yr	4 yr	5 yr

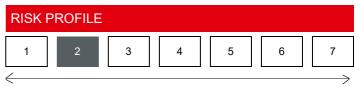
ASSET ALLOCATION OF THE FUND

Asset	Weight
Government bonds	57.66 %
Corporate bonds	13.84 %
T-bills	8.36 %
Deposit	24.67 %
Liabilities	-17.34 %
Receivables	12.04 %
Current account	0.77 %
Total	100,00 %
Derivative products	4.25 %
Net corrected leverage	104.22 %
Assets with over 10% weight	

2025B (Government Debt Management Agency Pte. Ltd.)

2024C (Government Debt Management Agency Pte. Ltd.)

2026H (Government Debt Management Agency Pte. Ltd.)



Lower risk

Higer risk

VIG Ozon Annual Capital Protected Investment Fund

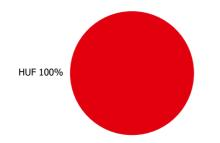


UF MONTHLY report - 2024 SEPTEMBER (made on: 09/30/2024)

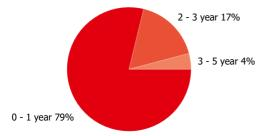


NET YIELD PERFORMANCE OF THE SERIES			
Interval	Yield of note	Benchmark yield	
YTD	5.63 %	6.28 %	
From launch	12.17 %	12.55 %	
1 month	0.21 %	0.64 %	
3 months	1.88 %	2.34 %	

Currency exposure:

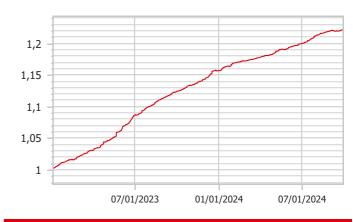


Bonds by tenor:



NET PERFORMANCE OF THE SERIES

net asset value per share, 01/02/2023 - 09/30/2024



RISK INDICATORS	
Annualized standard deviation of the fund's weekly yields- based on 1 year	0.83 %
Annualized standard deviation of the benchmark's weekly yields- based on 1 year	0.86 %
Annualized standard deviation of the fund's weekly yields- based on 3 year	1.11 %
Annualized standard deviation of the fund's weekly yields- based on 5 year	1.11 %
WAM (Weighted Average Maturity)	0.68 years
WAL (Weighted Average Life)	0.71 years

TOP 10 POSITIONS

Asset	set Type Counterparty / issuer		Maturity	
Magyar Államkötvény 2025/B interest-bearir		Government Debt Management Agency Pte. Ltd.	06/24/2025	26.60 %
HUF deposit	deposit	Raiffeisen Hun	10/03/2024	19.19 %
Magyar Államkötvény 2024/C	interest-bearing	Government Debt Management Agency Pte. Ltd.	10/24/2024	14.09 %
2026H	interest-bearing	Government Debt Management Agency Pte. Ltd.	10/21/2026	13.65 %
MNB241003	zero coupon	Hungarian National Bank Plc.	10/03/2024	9.43 %
HUF deposit	deposit	OTP Bank	10/03/2024	5.47 %
D250625	zero coupon	Government Debt Management Agency Pte. Ltd.	06/25/2025	4.20 %
D250821	zero coupon	Government Debt Management Agency Pte. Ltd.	08/21/2025	4.16 %
MAEXIM 10 11/27/24	interest-bearing	Hungarian Export-Import Bank cPlc.	11/27/2024	3.80 %
Magyar Államkötvény 2029/A	interest-bearing	Government Debt Management Agency Pte. Ltd.	05/23/2029	3.29 %

Legal declaration

The recent document qualifies as Portfolio Report according to the Kbftv. requirements. It contains the following elements based on the last net asset value of the reporting month: presentation of the assets of the fund regarding asset type of portfolio investment and regarding other categories detailed in its investment policy; list of assets (issuers) representing more than 10% of the portfolio; net asset value of the fund, including the cumulated and the calculated value per unit share. Investors are kindly advised, that past performance of the fund, fund does not guarantee future performance. The returns presented are to be considered without applicable taxes, distribution fees and commissions, fees related to account keeping and other costs in relation with holding an investment fund unit. Information presented in the Portfolio Report are for information purposes only, not intended to serve as investment advice, or any other offer. Investors are kindly advised to carefully read the Key Investors Document and Prospectus of the fund, in order to understand the risks of investing into the fund, and to be able to make an informed investor decision. The referred documents are available at the distribution locations and on the official website of VIG Fund Management Zrt. VIG Investment Fund Management Hungary | 1091 Budapest, Üllői út 1. | +36 1 477 4814 | alapkezelo@am.vig | www.vigam.hu