VIG Emerging Europe Bond Investment Fund

R series HUF MONTHLY report - 2024 AUGUST (made on: 08/31/2024)



INVESTMENT POLICY OF THE FUND

The Fund aims to achieve capital growth by investing in bonds of emerging European countries and state-owned companies. The Fund does not apply credit rating restrictions: it may purchase securities of any country or company with any long-term credit rating. The Fund aims for the highest possible capital growth alongside reasonable risk-taking. The Fund primarily purchases foreign currency emerging market bonds, in addition to which it holds Hungarian local currency short-term and long-term bonds for diversification and liquidity management purposes. The bond portfolio may also include short-term, long-term, fixed or floating-rate, structured and convertible bonds issued by mortgage credit institutions, other credit institutions, local governments or other business entities. The core of the Fund's investments is Central Eastern Europe (Hungary, Croatia, Poland, Romania, Slovakia, Ukraine), South East Europe (Serbia, Turkey), the Baltics (Latvia, Lithuania) and the Commonwealth of Independent States (Azerbaijan, Belarus, Kazakhstan, Russia, Georgia, Armenia) and bonds of majority state-owned companies, in addition to which the Fund holds short-term and long-term Hungarian government securities for diversification and liquidity management purposes. The target weight for bond exposures in the Fund in the 16 countries listed (target countries) is 95%. We do not set a limit on debt classification in the Fund. The Fund may only conclude derivative transactions for hedging purposes, or in the interest of establishing an efficient portfolio. The Fund may also hold non-leveraged bond-type collective investment forms. The Fund may also take on significant foreign currency exposure, which is normally covered 100% by the Fund Manager in the target currency (USD), but depending on market conditions, the Fund may also hold open foreign currency positions.

MARKET SUMMARY

The US economy is slowing down, amid manufacturing and services sectors struggling, as indicated by the ISM surveys and reflected in labour market data. Consumers spending is shifting from services to more essentials. In the Eurozone, leading indicators suggest a marginal economic slowdown at the end of the second quarter, despite the positive trend continued. Germany's PMI indicates congestion, while France continues to shrink, although at a slower pace; Italy and Spain still expand, with Spain notably strong. Inflation decreased slightly to 2.5%, with core inflation steady at 2.9%, driven by service prices. Disinflation is expected to continue slowly. GDP growth in China slowed to 4.7% in Q2, below expectations. Retail sales decelerated, though industrial production exceeded expectations, supported by robust foreign demand. The Fed left its monetary policy unchanged but indicated that it might cut rates at its next meeting. The BoE delivered a hawkish 25bp cut, while the BoJ continued to buck the global trend by hiking its policy rate to 0.25%. Demand for govies remained strong, with Bund and UST yields declining further. The BTP-Bund and OAT-Bund spreads widened. Focused on partly disappointing corporate earnings, the European stock market came under pressure, while the US market trod water. Credit spreads increased at the end of the month despite continued strong bank earnings. We closed positions in Croatia and Serbia along with adding to Romania on more attractive valuations, other fund's positions remained unchanged throughout last month.

GENERAL INFORMATION

Fund Manager:	VIG Investment Fund Management Hungary
Custodian:	Unicredit Bank Hungary Zrt.
Main distributor:	VIG Investment Fund Management Hungary
Benchmark composition:	Fund has no benchmark
ISIN code:	HU0000724257
Start:	12/29/2020
Currency:	HUF
Net Asset Value of the whole Fund:	6,099,941 EUR
Net Asset Value of R series:	HUF
Net Asset Value per unit:	0.688081 HUF

DISTRIBUTORS

Raiffeisen Bank cPlc., VIG Asset Management Hungary Plc.




AssetWeightGovernment bonds94.65 %Corporate bonds3.91 %Liabilities-3.52 %Current account1.92 %Receivables1.81 %Market value of open derivative positions1.24 %

ASSET ALLOCATION OF THE FUND

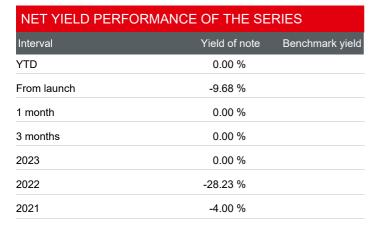
Total	100,00 %
Derivative products	2.13 %
Net corrected leverage	100.00 %
Assets with over 10% weight	

There is no such instrument in the portfolio

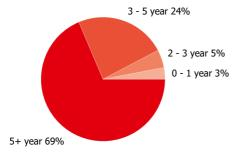


VIG Emerging Europe Bond Investment Fund

R series HUF MONTHLY report - 2024 AUGUST (made on: 08/31/2024)




Bonds by tenor:



NET PERFORMANCE OF THE SERIES

net asset value per share, 12/30/2016 - 08/31/2024



RISK INDICATORS	
Annualized standard deviation of the fund's weekly yields- based on 1 year	no data
Annualized standard deviation of the benchmark's weekly yields- based on 1 year	no data
Annualized standard deviation of the fund's weekly yields- based on 3 year	0.00 %
Annualized standard deviation of the fund's weekly yields- based on 5 year	0.00 %
WAM (Weighted Average Maturity)	7.09 years
WAL (Weighted Average Life)	9.97 years

TOP 10 POSITIONS

Asset	Туре	Counterparty / issuer	Maturity	
REPHUN 2032/09/22 6,25% USD	interest-bearing	Government Debt Management Agency Pte. Ltd.	09/22/2032	6.51 %
POLAND USD2029/03/18 4,625% call 2029/02/18	interest-bearing	Polish State	03/18/2029	6.15 %
Republic of HUNGARY 2041/03/29 7,625% USD	interest-bearing	Government Debt Management Agency Pte. Ltd.	03/29/2041	5.93 %
AZERBJ 3 1/2 09/01/32	interest-bearing	Republic of Azerbajian	09/01/2032	5.39 %
TURKEY 6 03/25/27	interest-bearing	Turkish State	03/25/2027	4.59 %
UKRAIN 9 3/4 11/01/30	interest-bearing	Ukrainian State	11/01/2030	4.02 %
TURKEY 7 5/8 04/26/29	interest-bearing	Turkish State	04/26/2029	3.98 %
MHPSA 6 1/4 09/19/29	interest-bearing	MHP Lux S.A.	09/19/2029	3.91 %
POLAND USD2032/11/16 5,75%	interest-bearing	Polish State	11/16/2032	3.79 %
CHILE 4.85 01/22/29 visszahívható2028	interest-bearing	Chilei Állam	01/22/2029	3.78 %

Legal declaration

The recent document qualifies as Portfolio Report according to the Kbftv. requirements. It contains the following elements based on the last net asset value of the reporting month: presentation of the assets of the fund regarding asset type of portfolio investment and regarding other categories detailed in its investment policy; list of assets (issuers) representing more than 10% of the portfolio; net asset value of the fund, including the cumulated and the calculated value per unit share. Investors are kindly advised, that past performance of the fund does not guarantee future performance. The returns presented are to be considered without applicable taxes, distribution fees and commissions, fees related to account keeping and other costs in relation with holding an investment fund unit. Information presented in the Portfolio Report are for information purposes only, not intended to serve as investment advice, or any other offer. Investors are kindly advised to carefully read the Key Investors Document and Prospectus of the fund, in order to understand the risks of investing into the fund, and to be able to make an informed investor decision. The referred documents are available at the distribution locations and on the official website of VIG Fund Management Zrt. VIG Investment Fund Management Hungary | 1091 Budapest, Üllői út 1. | +36 1 477 4814 | alapkezelo@am.vig | www.vigam.hu

