VIG Hungarian Bond Investment Fund

A series HUF MONTHLY report - 2024 JUNE (made on: 06/30/2024)



INVESTMENT POLICY OF THE FUND

The Fund's aim is to function as a stable, averagely low-risk form of investment, while providing investors with higher returns over the medium term than they could expect from bank deposits. In order to ensure liquidity, the Fund intends primarily to hold in its portfolio government bonds and discount treasury bills issued by the Government Debt Management Agency (ÁKK) on behalf of the Hungarian State, and bonds issued by the National Bank of Hungary (MNB). The Fund may hold in its portfolio low-risk debt securities issued by banks and companies, which are expected to provide higher returns than government securities and are denominated in HUF. The Fund may also keep its liquid assets in bank deposits. The fund may hold a limited amount of foreign currency assets in its portfolio, but only subject to the full hedging of currency risk.

MARKET SUMMARY

In June, the year-over-year price increase in Hungary surprised on the downside again, inflation arrived at 3,7%. Food prices remained low, and the recent decline in fuel prices also slightly restrained inflation. In its June inflation report, the Hungarian National Bank lowered the average inflation forecast for this year. Instead of the previously forecasted 3.5 - 5% range, the average inflation for this year is now expected to be between 3 - 4.5%. At the rate-setting meeting at the end of June, the central bank reduced the base rate by 25 basis points as expected, bringing it to 7%. Thus, they reached the previously communicated 6.75-7% level by June, and although they did not explicitly state that the rate-cutting cycle for this year had ended, they emphasized that they would continue to operate in a data-driven mode and could suspend rate cuts if necessary. Therefore, the forward guidance has changed: previously, the focus was on the pace of rate cuts, but now the appropriate interest rate level is the main question. Meanwhile, due to the slowdown in the US economic cycle (declining purchasing manager indices) and lower-than-expected inflation data, US yields decreased in June. Simultaneously, domestic yield salso ended the month lower. The decline was more significant for shorter maturities, with yields decreasing by 20-40 basis points, which caused the domestic yield curve to shift from inversion towards normalization. In the medium term, further decreases from the current yield levels could occur if signs of economic slowdown intensify. Additionally, measures aimed at reducing the domestic budget deficit could also contribute to a reduction in domestic yield levels.

GENERAL INFORMATION

Fund Manager:	VIG Investment Fund Management Hungary
Custodian:	Raiffeisen Bank Zrt.
Main distributor:	VIG Investment Fund Management Hungary
Benchmark composition:	100% MAX Index
ISIN code:	HU0000702493
Start:	03/16/1998
Currency:	HUF
Net Asset Value of the whole Fund:	47,463,186,381 HUF
Net Asset Value of A series:	14,201,979,669 HUF
Net Asset Value per unit:	5.178057 HUF


DISTRIBUTORS

CIB BANK ZRT, Concorde Securities Ltd., Equilor Befektetési Zrt, Erste Investment Plc., MBH Befektetési Bank Zrt, OTP Bank Nyrt., Raiffeisen Bank cPlc., UniCredit Bank Hungary cPlc., VIG Asset Management Hungary Plc.

SUGGESTED MINIMUM INVESTMENT PERIOD							
3 mths	6 mths	1 yr	2 yr	3 yr	4 yr	5 yr	

ASSET ALLOCATION OF THE FUND Asset Weight Government bonds 92.83 % Corporate bonds 6.37 % Mortgage debentures 0.44 % T-bills 0.22 % Current account 0.24 % I jabilities -0.05 % Market value of open derivative positions -0.05 % 100,00 % Total Derivative products 4.17 % Net corrected leverage 100 00 % Assets with over 10% weight

2032A (Államadósság Kezelő Központ)



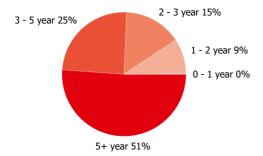
VIG Hungarian Bond Investment Fund



MONTHLY report - 2024 JUNE (made on: 06/30/2024)

NET YIELD PERFORMANCE OF THE SERIES				
Interval	Yield of note	Benchmark yield		
YTD	-1.61 %	-0.75 %		
From launch	6.45 %	3.75 %		
1 month	1.24 %	1.33 %		
3 months	1.22 %	1.60 %		
2023	26.54 %	26.82 %		
2022	-17.45 %	-16.05 %		
2021	-12.08 %	-11.36 %		
2020	0.75 %	1.41 %		
2019	6.42 %	7.74 %		
2018	-2.24 %	-0.95 %		
2017	5.49 %	6.41 %		
2016	5.72 %	6.73 %		
2015	3.54 %	4.48 %		
2014	11.37 %	12.58 %		

Bonds by tenor:



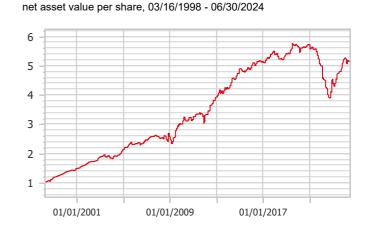
TOP 10 POSITIONS

Asset Counterparty / issuer Maturity Type Magyar Államkötvény 2032/A interest-bearing Államadósság Kezelő Központ 11/24/2032 11.52 % Magyar Államkötvény 2026/D interest-bearing Államadósság Kezelő Központ 12/22/2026 9.96 % interest-bearing Magyar Államkötvény 2028/A Államadósság Kezelő Központ 10/22/2028 9.13 % Magyar Államkötvény 2030/A interest-bearing Államadósság Kezelő Központ 08/21/2030 7.48 % Magyar Államkötvény 2029/A Államadósság Kezelő Központ 05/23/2029 7 39 % interest-bearing Magyar Államkötvény 2027/A Államadósság Kezelő Központ 10/27/2027 6.90 % interest-bearing 2035A interest-bearing Államadósság Kezelő Központ 10/24/2035 5.85 % Magyar Államkötvény 2026/E interest-bearing Államadósság Kezelő Központ 04/22/2026 5.76 % Magyar Államkötvény 2038/A interest-bearing Államadósság Kezelő Központ 10/27/2038 5.06 % Magyar Államkötvény 2041/A Államadósság Kezelő Központ interest-bearing 04/25/2041 4.63 %

Legal declaration

The recent document qualifies as Portfolio Report according to the Kbftv. requirements. It contains the following elements based on the last net asset value of the reporting month: presentation of the assets of the fund regarding asset type of portfolio investment and regarding other categories detailed in its investment policy; list of assets (issuers) representing more than 10% of the portfolio; net asset value of the fund, including the cumulated and the calculated value per unit share. Investors are kindly advised, that past performance of the fund does not guarantee future performance. The returns presented are to be considered without applicable taxes, distribution fees and commissions, fees related to account keeping and other costs in relation with holding an investment fund unit. Information presented in the Portfolio Report are for information purposes only, not intended to serve as investment advice, or any other offer. Investors are kindly advised to carefully read the Key Investors Document and Prospectus of the fund, in order to understand the risks of investing into the fund, and to be able to make an informed investor decision. The referred documents are available at the distribution locations and on the official website of VIG Fund Management Zrt. VIG Investment Fund Management Hungary | 1091 Budapest, Üllői út 1. | +36 1 477 4814 | alapkezelo@am.vig | www.vigam.hu

NET PERFORMANCE OF THE SERIES



RISK INDICATORS	
Annualized standard deviation of the fund's weekly yields- based on 1 year	8.05 %
Annualized standard deviation of the benchmark's weekly yields- based on 1 year	7.54 %
Annualized standard deviation of the fund's weekly yields- based on 3 year	13.19 %
Annualized standard deviation of the fund's weekly yields- based on 5 year	10.94 %
WAM (Weighted Average Maturity)	5.81 years
WAL (Weighted Average Life)	6.66 years

